

30 May 2012

The Manager Company Announcements Office Australian Securities Exchange

Dear Sir,

PRESENTATION TO BE GIVEN AT STRATEGY BRIEFING DAY - SYDNEY

Following is a presentation that is to be given today at a Strategy Briefing day in Sydney which is scheduled to commence at 8:45 am (AEST).

This briefing will be webcast and can be accessed at:

http://www.media-server.com/m/p/2i7ewv2i

Yours faithfully,

L J KENYON COMPANY SECRETARY

Enc.

Wesfarmers Limited Strategy Briefing Day 30 May 2012



Agenda

8.45	Introduction
9.05	Coles
10.00	Home Improvement & Office Supplies
10.55	Morning Tea
11.20	Target
12.05	Kmart
12.50	Lunch
1.35	Resources
2.20	Chemicals, Energy & Fertilisers
2.50	Industrial & Safety
3.30	Afternoon Tea
3.35	Insurance
4.05	Capital Management
4.20	Q&A
4.35	Close



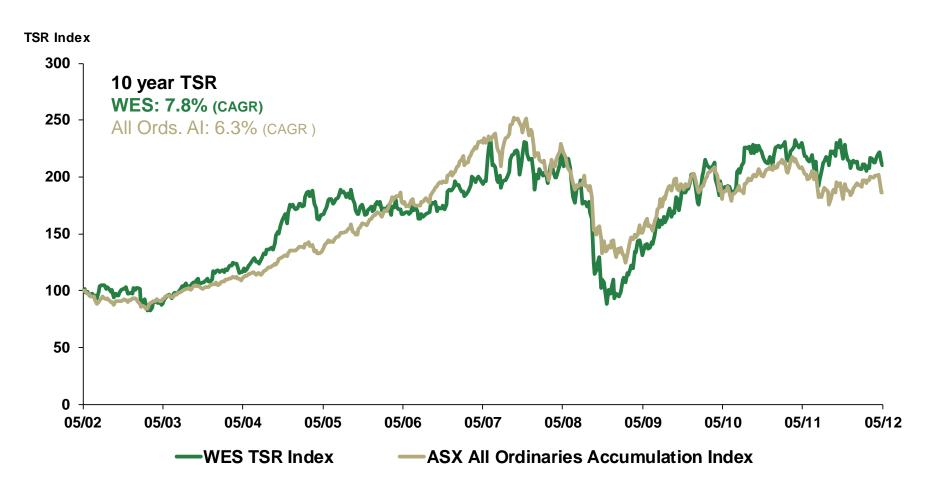
Richard Goyder Managing Director, Wesfarmers Limited



To provide a satisfactory return to shareholders



TSR outperformance



⁽¹⁾ Assumes 100% dividend reinvestment on the ex-dividend date, & full participation in capital management initiatives e.g. rights issues, share buybacks. Source: IRESS



Wesfarmers' operating model

Robust Financial

Capacity Access to competitively priced debt & equity.

Superior People Resources Ability to attract, motivate & retain great people.

Strong Corporate Infrastructure Systems, processes & culture to support innovation, disciplined execution & sustainable operations.

Value Creating Business Model

A Portfolio of Quality Businesses Positioned for future growth (e.g. In fast-growth sectors/industries or with unexploited competitive opportunities).

Value Adding Transactions

Ability to recognise & acquire undervalued assets. Skill to turn around & grow those assets. Discipline to exit when value has been created for shareholders.

Superior Long-Term Financial Performance Above market TSR over medium to long term.

<u>A Most-Admired</u> <u>Company</u> Superior reputation among customers, employees, suppliers & the community.



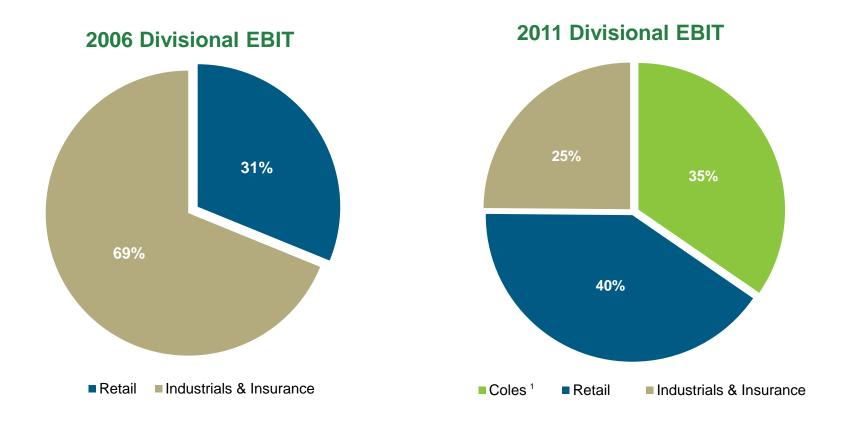
Growth enablers

- Robust financial capacity
 - Portfolio of cash generating assets
 - Strong credit rating
 - Stable & growing dividends
- Superior people resources
 - Empowering culture
 - Commercially focused & performance driven
 - Importance of diversity
- Strong corporate infrastructure
 - Integrated shareholder focused systems
 - Rigorous financial disciplines
 - Innovation promoted
 - Socially responsible company





Diversity of earnings



⁽¹⁾ Food, liquor & convenience



Portfolio of quality businesses

• The Group's diversity provides a wide range of long term growth opportunities

Retail

 Strategic agendas to improve the customer offer, expand categories, increase operational efficiency & strengthen channels

Insurance

 Growth in broking income, premium revenue & personal lines with improved risk selection & exposure

Industrial Supplies

- Well placed to leverage from growth in the Australian resources sector
- Continuing improvements in business performance

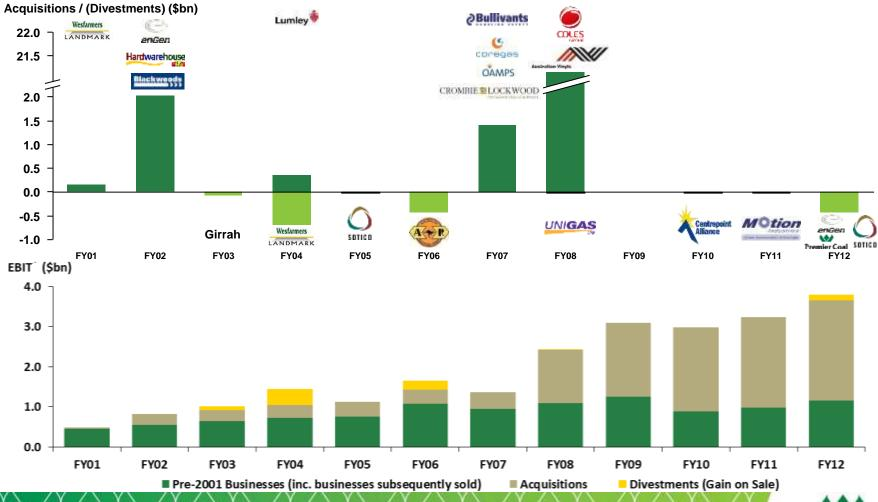
Resources

- Feasibility studies underway



Value adding transactions

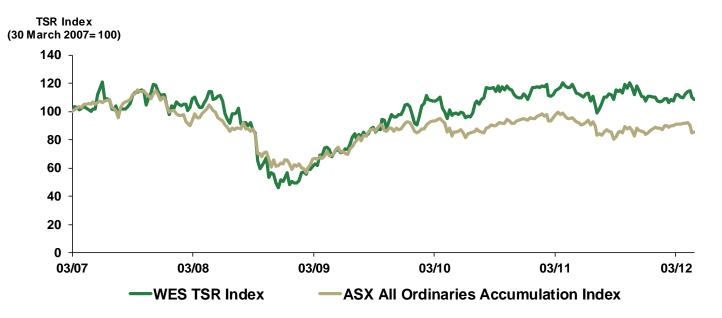
Strong history of creating value through opportunistic portfolio management





TSR outperformance since Coles

- Positive momentum in Coles, Kmart & Officeworks
- Continuing implementation of Bunnings' strategic agenda
- Lower broker consensus valuation for Resources



Assumes 100% dividend reinvestment on ex-dividend date & full participation in pro-rata capital management initiatives Wesfarmers announces proposal to acquire Coles Group 3 April 2007

Source: IRESS



Strong sustainability focus

Long term success requires responsible management

Six sustainability priorities identified at a Group level with actions & accountability held at a divisional level:

- 1. Promoting the safety & development of people
- 2. Carbon emissions reduction & energy management
- 3. Community support through effective partnerships
- 4. A reduced overall environmental footprint
- 5. A strong economic contribution
- 6. Ethical & responsible sourcing





Coles Ian McLeod Managing Director





The prospect of a turnaround was difficult...

"Soft comparable store sales growth"

"Coles turnaround has a

long way to go"

"Earnings direction

negative for Coles"

15 October 2008

"Coles Turnaround Remains a Significant Challenge"

"The Coles Businesses

are Struggling"

13 February 2009

14 October 2008

"Market share loss unlikely to be halted soon"

15 October 2008

15 October 2008

14 October 2008

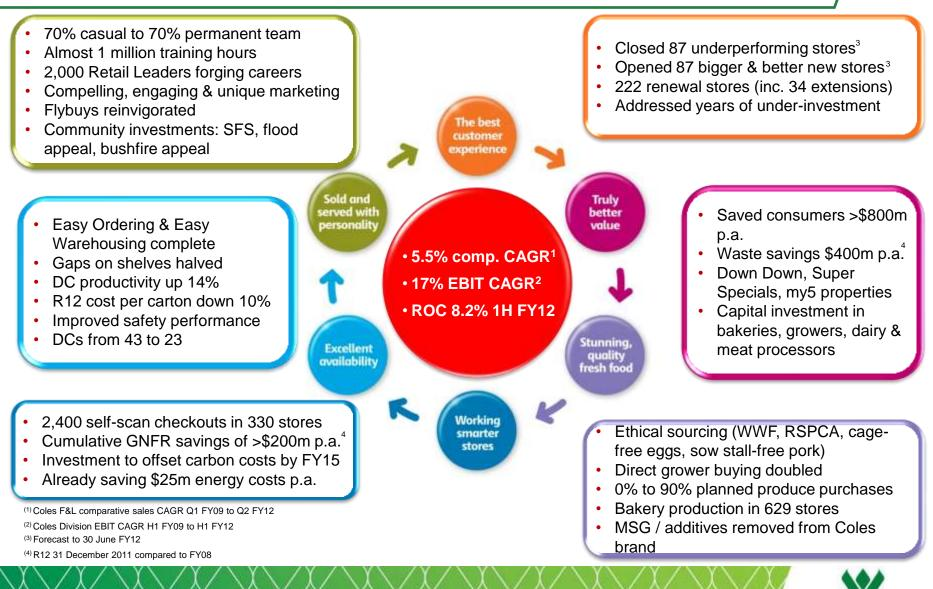


...with a business in decline & decay





Bold turnaround delivering success



Platform for growth established

Building a Solid Foundation

Delivering Consistently Well



- Create a strong top team
- Cultural change
- Availability & store standards
- Value & customer trust
- Store renewal development
- Liquor renewal
- IT & supply chain infrastructure
- Efficient use of capital

- Embed the new culture
- Team member development
- Improved customer service
- Appealing Fresh food offer
- Stronger delivery of value
- Scale rollout of new formats
- Improved efficiency
- Easy ordering completed

Driving the Coles Difference



- Culture of continuous improvement
- Strong customer trust & loyalty
- Strong operational efficiency
- Innovative & improved offer
- New stores, new categories



Year 2 - 4

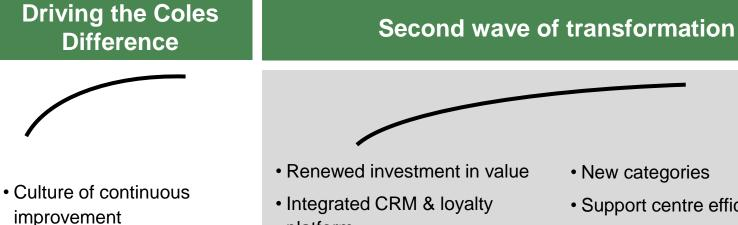




/

Coles

Platform for growth established



- Strong customer trust & loyalty
- Strong operational efficiency
- Innovative & improved offer
- New stores, new categories

- platform
- Stronger supplier partnerships
- Improved quality & simpler range
- Improved category management
- Coles brand & new ranges

Year 5 - 10

- New categories
- Support centre efficiency
- Leveraging supply chain
- Investment in Team Members
- New & bigger stores
- Further innovation in the shopping experience
- Multi-channel integration & financial services expansion



Year 4 - 5

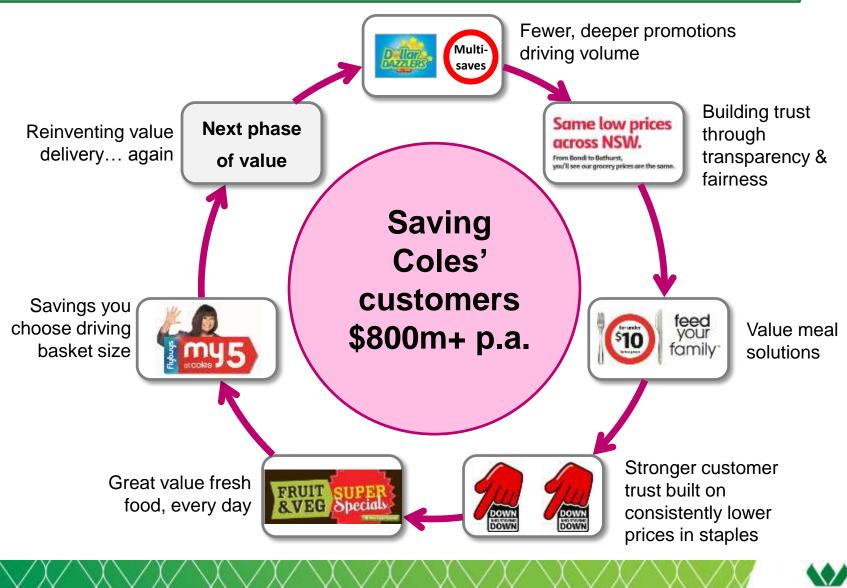
Regaining trust through value

Truly

better

value

Value





Partnering Australian suppliers

 Growing a new generation of Australian suppliers

Better

Buying

quality

resh foo

- Capital investment in unique technology to improve quality & freshness
- Volume commitments providing greater certainty to invest in capacity & product innovation
- Supporting the Australian food industry
 - 'Australia First' sourcing policy
 - 100% meat, 97%+ fresh produce Australian grown
 - Supporting creation of 10,000 new jobs by suppliers through volume growth
 - Coles brands almost 90% Australian made





No freshness like Coles freshness

 Better, direct relationships with growers

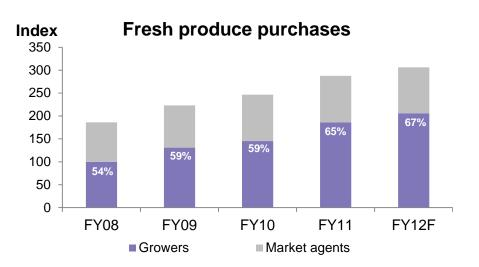
Fresh & Only

at Coles

quality

resh foo

- Doubled value of fresh produce sourced directly from Australian growers
- Structural shift from 100% spot purchases to 90% planned purchases
- Better, fresher products & even better value for customers
- Investment in supply chain & store infrastructure to improve quality
 - Invested >\$200 million in refrigeration, bakery, meat & deli departments
 - Streamlining DCs to increase velocity
- Result: \$1.6 billion extra fresh food sales per year



Coles



Improved category management

- End-to-end drive to improve quality, value & innovation in core food categories
- Collaborative partnerships with Australian suppliers
 - Developing products exclusive to Coles
- Product innovation

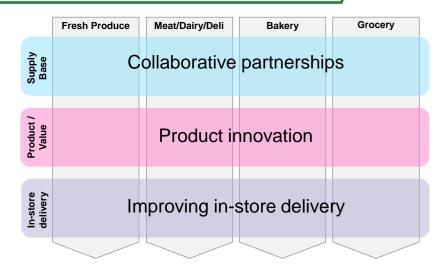
Fresh & Only

at Coles

quality

esh foc

- Better ranging to come for local & ethnic communities
- Ethical sourcing for changing customer demands
- Improving in-store delivery
 - Planned traineeships in bakery & meat
 - All Team Members to be trained to Coles improved standards







Integrated brand extension

Financial services growing fast

Fresh & Only

at Coles

quality

resh foo

- Already surpassed 100,000+ policies this year (>1% market share¹)
- 250,000+ Coles MasterCards activated since launch in February 2012
- Target to reach 1 million customers
- Integrated reward offer to customers
- Planning Mix presence in 200+ stores within 2 seasons
 - Online transactional site launched
 - Children's apparel coming soon
- Coles Mobile expansion
 - Independent advice on pre-paid, post-paid & mobile broadband plans

⁽¹⁾ Source: Roy Morgan Research

COICS MasterCard



coles Insurance

23







Present your flybuys card	Pay with your Coles MasterCard	Take out Coles Comprehensive Car Insurance	Take out Coles Home Insurance	Join 1 st Choice Wine Drop	Points earned per \$1 spent at Coles
Flyboys					1 point per \$1
Flybuys					3 points per \$1
Flybuys					4 points per \$1
Flybuys	Coles -				5 points per \$1
Flybuys				WINEdrop 0 0 0	6 points per \$1

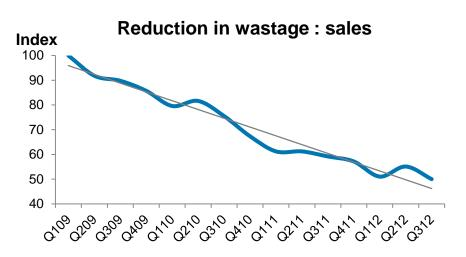
colesmobile





Working Smarter stores Efficiency focus – business wide

- Generating savings to invest in lower prices
 - \$400 million wastage reduction
 - 40,000+ Team Member rosters changed, with a structural move from casual to permanent employment
 - Easy Ordering driving replenishment efficiency & improved availability
- Store-wide productivity programs to lower costs
 - In-store production planning to drive more wastage savings
 - Reduced reliance on casual employment & refined sales-based rostering
 - More efficient replenishment
 - Reduction of in-store administrative procedures







Delivering material efficiency gains

• Preparing for the carbon tax with a proactive mitigation strategy

Working

Smarter

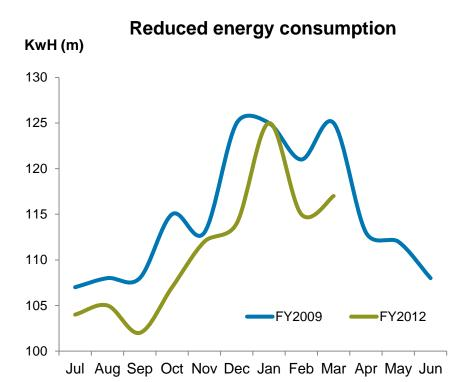
Support Centre

Working

smarter stores

- 11% lower energy consumption despite 20% growth in sales
- Intention to fully mitigate energy cost increases by FY15 through Coles investment
- Continuous reduction in 'goods not for resale' costs - \$200 million p.a.¹
- Lean & efficient store support
 - Ongoing commitment to cost consciousness
 - Continued move towards end-to-end category management
 - Invested in improved above store systems, increasing efficiency

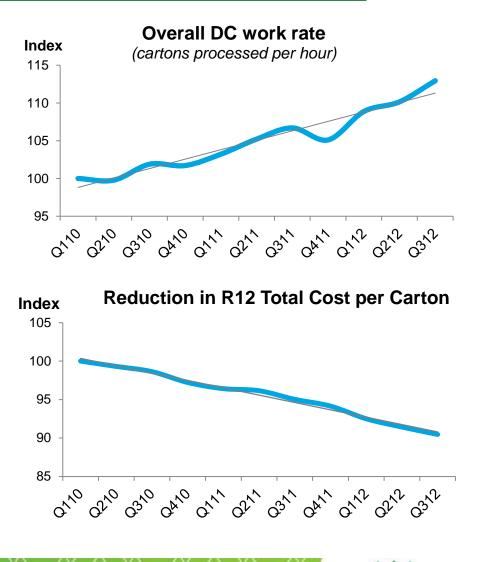
⁽¹⁾ Coles Division R12 31 December 2011 compared to FY08





Supply Chain End-to-end efficiencies

- Significant efficiency gains throughout the supply chain
 - Improvement in DC processes to drive productivity
 - Easy Ordering & Easy Warehousing complete for grocery, chilled & frozen
 - Reduction in DC stock, stock holding improved by 5 days¹
- Availability improved with 50% reduction in out of stock items
- Improved safety throughout the supply chain
 - Focus on better processes & continued training



Coles

26



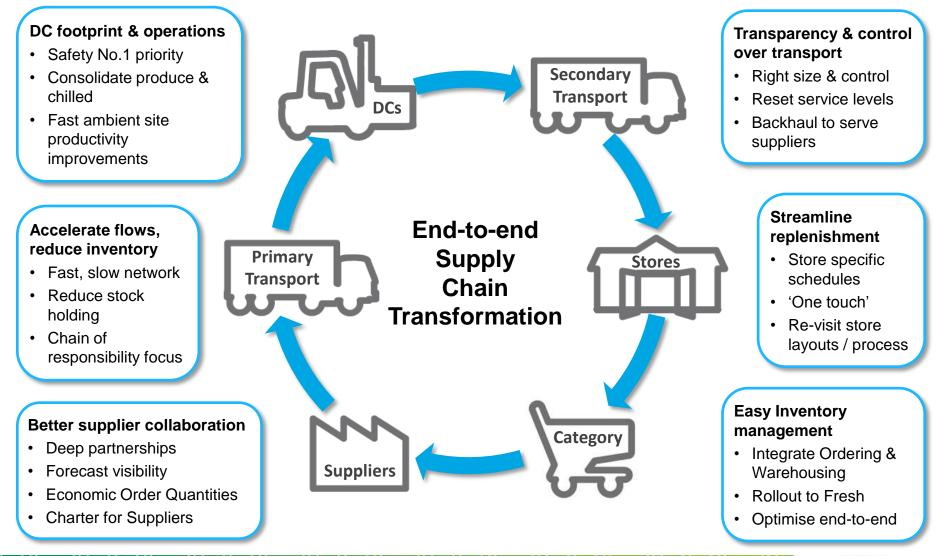
Excellent

wailabilit

Wesfarmers

Supply Chain Next phase of transformation

Excellent





Coles

Re-build Compelling, engaging & unique

Compelling, engaging & unique Brand Platforms

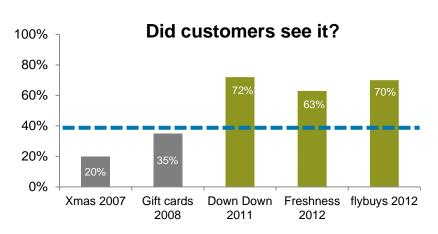
Sold and

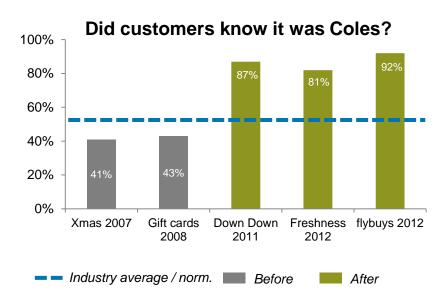
erved with

ersonalit

- Intent on building one of the most famous Brands in Australia
- Connecting with Australian families
- Consistent Brand Platforms famous for delivering Quality, Value & Community
- Consistency in Message
 - Fewer & bigger campaigns
 - Reinforcing 'Quality food costs less at Coles'
 - Cut-through & brand linkage consistently above industry norm









'I wouldn't work anywhere else!'

- Forging careers with more than 2,000 Retail Leaders 'graduates'
 - Talent development programs for all levels of our businesses
 - Structural shift to internal development
- Developing craft skills

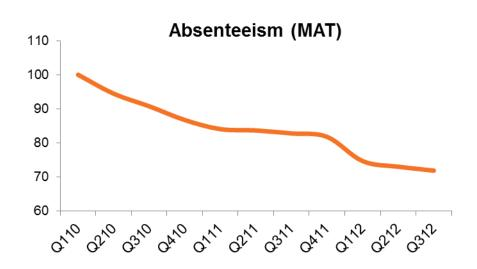
Deliver Great

Service with

Great People

erved wit

- 125 meat & seafood apprenticeships & traineeships p.a.
- All 5,000+ deli Team Members to receive specific product training
- All fresh food Team Members to be trained in improved 'Coles Way' processes & standards
- A safe, diverse & rewarding environment
 - Re-training 100,000 Team Members on health & safety to industry leading standards

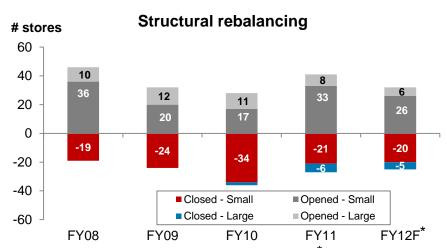


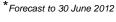




Oles liquor Repositioning for growth

- Transformation behind, more to do, team restructured to accelerate change
- Addressing structural challenges
 - IT systems now fit for purpose & will support future growth
 - Refocus portfolio, large formats, supermarket co-location & online
 - More efficient supply chain & stronger private label range
- Improving the customer experience
 - Tighter range & tailored to local demographics
 - Better value through fewer, more compelling promotions
 - Product presentation & helping customers select with confidence



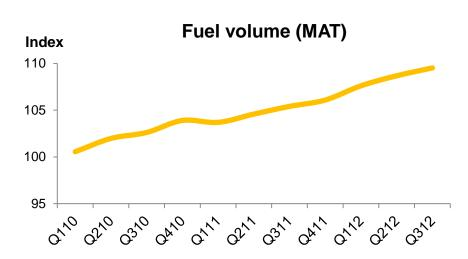






coles express Building on our strengths

- Profitability through volume growth
 - Quality fuel products at great value (VPower)
 - Enterprise approach to site selection & development
 - 5-10 Coles-developed sites p.a. & ~10 Shell Alliance-developed sites p.a.
- Developing the convenience offer
 - Almost 4 million customers visiting fuel sites every week
 - Customer expectations of convenience have changed
 - Store offer needs to be re-aligned with changing convenience needs







Right Stores, Right Place Addressing structural deficiencies

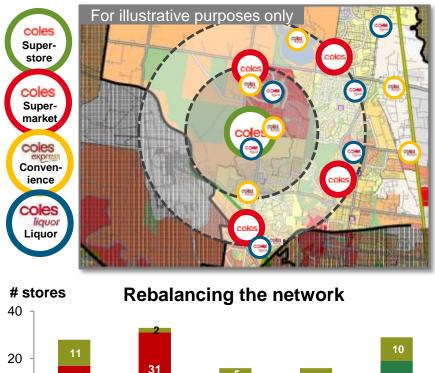
 Moving towards an integrated network development strategy

The bes

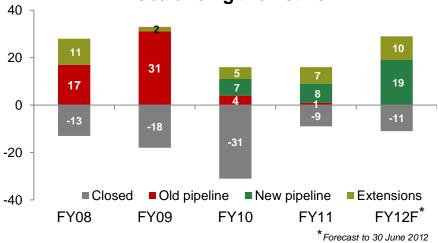
customer

experience

- Analytics capabilities to inform site, size & format delivery
- Co-locating stores to drive cross-channel shopping
- Freehold filling void of developer activity
- Return on investment & customer provision focus, not smother
- Re-balanced more than 20% of the network
 - Closed 87 poorly located, smaller, underperforming stores*
 - Opened 87 new stores, net space growth of 5% post acquisition*
 - Pipeline re-built with expectation of more than 2% net space growth p.a.
- Average new store size increasing to 2,800m²



Coles





Clean, Easy to Shop Stores Sustaining format advantage

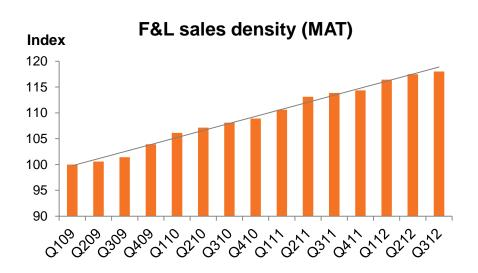
- Improved standards across the entire network
 - 222 renewal stores, 522 stores with concept changes (e.g. HBB & EPS)
 - 18% improvement in average sales per square metre
 - Opportunity to improve further with 300-400 stores to be refurbished
- Return on capital focus

Renewed,

customer

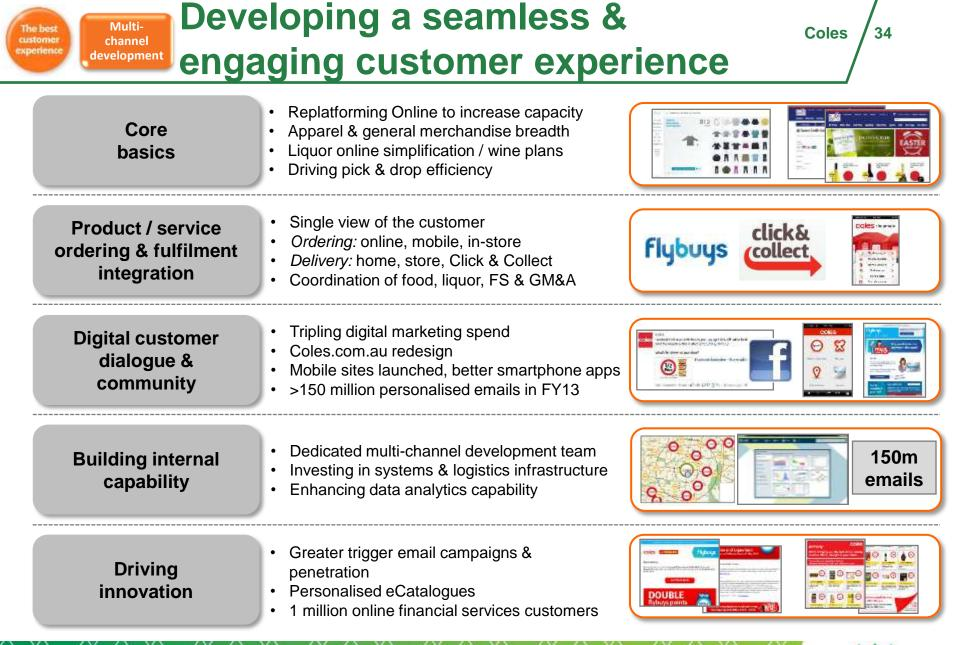
experience

- End-to-end drive to reduce capital cost of refurbishment
- Refurbished stores generating above threshold returns
- Further productivity gains in renewal stores
- Continued evolution
 - Innovation in format & range development
 - Improved operating model







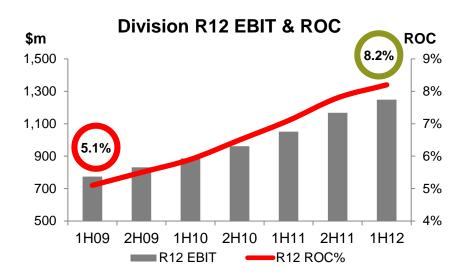




Industry leading financial growth

- Addressing years of under investment
 - Rectifying legacy underinvestment
 - Invested \$900 million in growth capital in existing estate, including property
 - Partly funded through working capital improvements
- Delivering strong earnings & ROC growth despite a tough market
 - 20% cumulative volume growth
 - 17% EBIT CAGR
 - 310bps ROC expansion

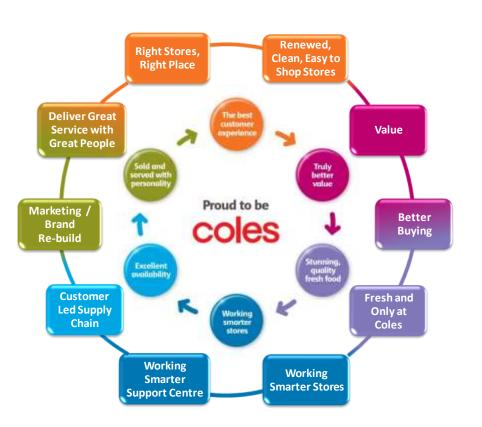
Capital expenditure FY09-1HFY12	\$m
Net capital expenditure	2,502
Depreciation	(1,407)
Work in progress	c.(200)
Growth capital expenditure (inc. property)	895





In Coles the only constant is change


- Cautious consumers will maintain value focus to combat rising costs of living
- Better customer trust in quality & value positions Coles well
- Strong drive maintained to broaden & deepen our turnaround programs
- Building a solid platform for future growth for years to come
- New opportunities emerging continually to build sustainable, organic, long term shareholder value





Coles / 36

Questions





Home Improvement & Office Supplies John Gillam / Mark Ward









- 1. Bunnings
 - Background & market trends
 - Strategic agenda
 - Current trading & outlook

2. Officeworks

- Background, market & capability
- Strategic agenda
- Current trading & outlook
- 3. Q&A









Brand promise

Home Improvement & Office Supplies

LOWEST PRICES.

WIDEST RANGE.

BEST SERVICE.



At Warehouse Prices







- 1. A winning offer to customers
- 2. An engaged, focused & committed workforce
- 3. Business behaviour that builds trust
- 4. Sustainable satisfactory shareholder returns

Achieving growth in every store & by expansion






Home Improvement &

Aust. & NZ market trends

... evolution across 3 decades ...







43

Home Improvement &

Aust. & NZ market trends

... evolution across 3 decades ...







44

Home Improvement &

Aust. & NZ market trends

... evolution across 3 decades ...









Market size

Home Improvement & Office Supplies

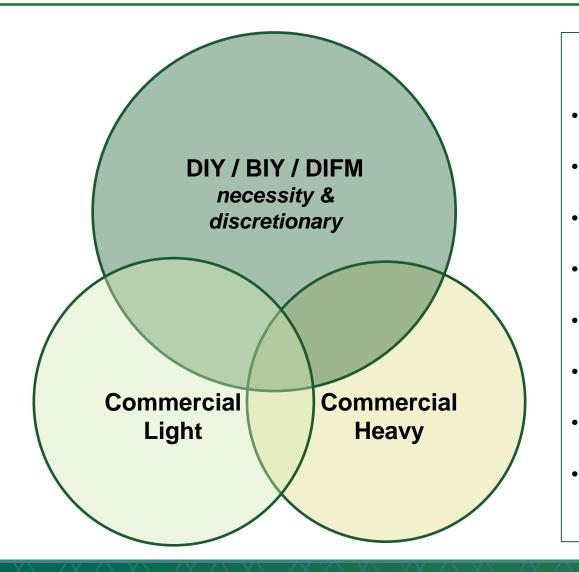
- Home Improvement & Outdoor Living (HIOL)
 - Consistent methodology in market size estimation
- Market Size (2011 estimate)
 - Australia: \$42 billion
 - New Zealand: NZ\$6 billion
- Wide array of HIOL competitors
 - Dual consumer / commercial focus prevalent
 - Most participants of scale 'vertically capable'





Market structure & drivers

Home Improvement & Office Supplies



SUNNINGS

Multiple Drivers

- Household disposable income
- Alterations & additions activity
- Housing churn
- Household value
- Weather
- Housing formation
- Lifestyle/Demographic trends
- Other external factors
 - Government activity
 - Technology



Competitive landscape

Home Improvement & Office Supplies



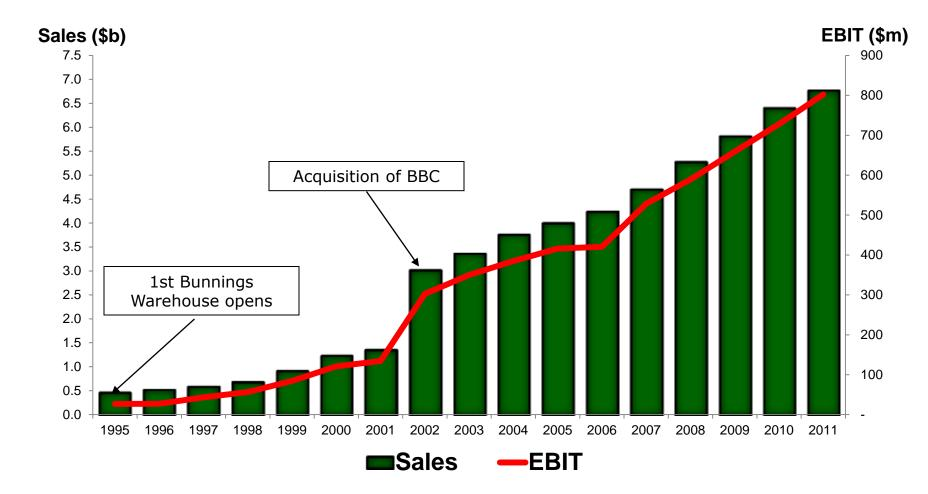
Varied Formats

- 1. Category specialists
- 2. Hard goods mass merchants
- 3. Traditional hardware
- 4. Suppliers direct-to-market
- 5. DDS & supermarkets
- 6. HIOL category killer
- nb: Online activity prevalent in all formats





Bunnings: sales & EBIT growth

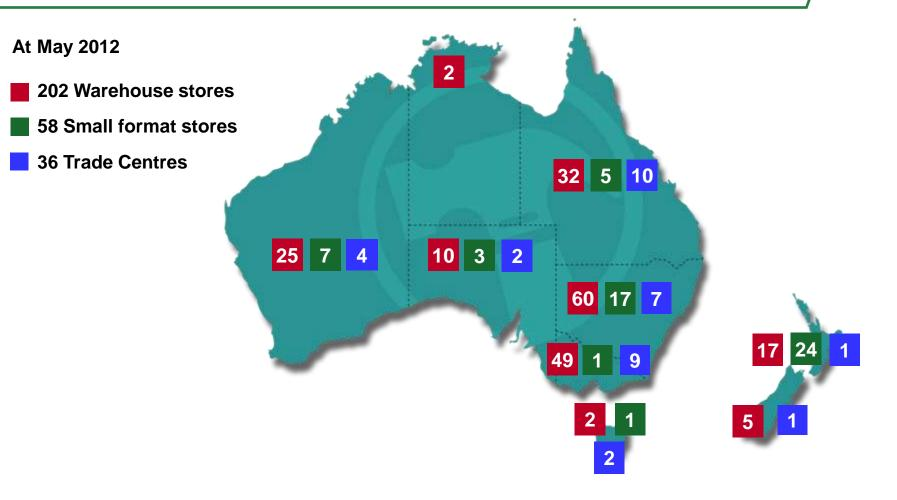






Home Improvement & /49 Office Supplies

Store & trade centre network







50

Home Improvement &



Strategic agenda

- 1. Profitable sales growth
- 2. Better stock flow
- 3. Stronger team
- 4. Productivity gains
- 5. Community & sustainability involvement

... conscious choices across all business activities aimed at delivering customers the best offer





Today's discussion focused on 'Profitable Sales Growth'

For the other elements of our strategic agenda:

- Summary of key work areas follows on next 2 pages
- Significant drive is being achieved through these areas
 - Material gains for customers, team, CODB & brand trust
 - Further benefits expected in FY13





Strategic agenda

Better stock flow

- Hybrid model delivers best outcomes for diverse stock types
 - Productivity gains planned across all components
- Higher in-stock performance a priority
- Whole-of-chain cost reductions & GMROI¹ improvements



Home Improvement &

Stronger team

- Achieving high team member engagement & retention
 - Deep connection with Bunnings brand
- Continuing investments in product knowledge, development & safety





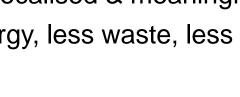
Strategic agenda

Productivity gains

- Focus on making core processes faster & easier
 - Better for customers; lifts team availability
- Strong drive to be 'simply better'

Community & sustainability involvement

- Essential for customers & team
 'what we sell, what we do & what we say'
- Sincere, localised & meaningful actions
- Less energy, less waste, less water = less cost





Home Improvement &

Office Supplies





Home Improvement & Office Supplies

56

Profitable sales growth

Multiple growth drivers

- a) Service & services
- b) Merchandising initiatives
- c) Network development
- d) Commercial markets
- e) Productivity loop







Home Improvement & /57 Office Supplies /

Long term goal to provide better customer experiences

- Service basics delivered by great team
 - Pleasing research trends; positive momentum
 - Ongoing investments in team know how
- Building deeper customer centricity
 - More effective listening posts
 - Clearer customer communication; in-store & online
- Further enhancements in the pipeline
 - 1. Coverage
 - 2. Technology: mobile & web
 - 3. Services; in-store, online, in-home
 - 4. Product availability





Evolution & innovation drives new ranges & category expansion

- Lifestyle trends, environmental & economical changes
- Product & project innovation with DIY focus; expands whole market
- Core merchandising team capability & ongoing growth driver
 - Strong support from key suppliers

Merchandising 'basics' drives underlying performance

• Great outcomes from 'Range reset' project

Leveraging the world's leading & Australia's best brands





Home Improvement &

Office Supplies





Network

Home Improvement & Office Supplies

61





Bunnings Warehouse Stores

- Large format
- Cornerstone brand
- 3 core footprints + multi-levels
- Retail & commercial customers
- 202 in network at May 2012
- Open 10 to 14 p.a. longer term
- Likely to open 18 in FY13
- Current pipeline 80⁺ sites





Network

62





Bunnings Stores

- Smaller format, highly flexible
- Regional & metro markets
- Retail & commercial customers
- 58 in network at May 2012
- Open 2 to 4 p.a. longer term
- Greenfield pipeline 8+
- Plus acquisitions





Network

63



Trade Centres

- Specialised 'DIFOT' format
- Narrow & deep ranging
- Builds customer relationships
- Lowest cost
- Commercial 'delivered' market
- 36 in network at May 2012
- Open 4 to 8 p.a. longer term
- Likely to open less in FY13





64

Total Market Capability

Store Network DIY & Trade

- Retail & commercial customers
- Price / range / service
- Wide commercial mix
 - Pick-up & small deliveries
 - Local trades, maintenance, repair, government, business & corporate
- Local relationships



SUNNINGS

Trade Centres

- DIFOT focus
- Specific customer
 - Medium & large building trades in project volumes
- Core trade product ranges
 - Cover all building stages
 - Frame & truss capability
- Business relationships



Network development

- Considerable long term opportunity for new stores
 Increased by format innovation
- Strong property pipeline
 - Uncompromising focus on site location & amenity
 - Range of store sizes; larger stores showcase & grow range
- Long standing store reinvestment program
 - Expand existing stores where feasible
 - Reinvigorate with new merchandising standards & concepts
- Existing warehouse network average age sub 5 years
- Strong focus on reducing construction & fit out costs

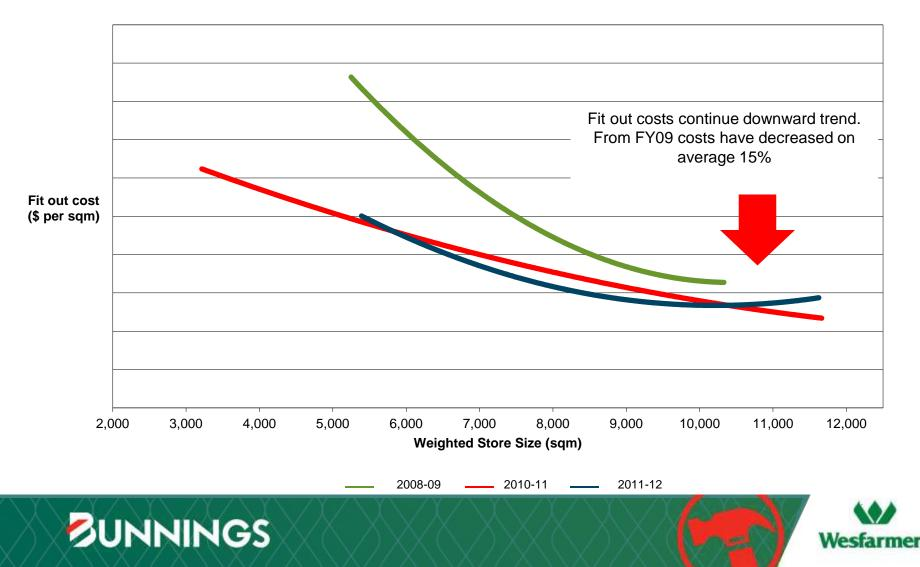




Network development



Reducing construction & fit out costs



Commercial markets

- Good long term growth prospects in commercial areas
- Leveraging strength of network & brand
 - Total market capability; stores, trade centres, in-field, on-line
- Ongoing work in 3 areas;
 - 1. Light commercial
 - Better ranges, service & services
 - Enhanced direct marketing to all segments
 - 2. Heavier commercial
 - Building stronger customer relationships
 - 3. Stronger operational disciplines
 - Create greater customer value; sell wider range





Home Improvement &

Productivity loop

- 'Lowest prices' ... cornerstone of a winning offer
- Driving hard to create 'breathtaking value'
 - Strong element of ongoing plans
- Fuelled by cost & productivity agenda
 - Controlling deflation







68

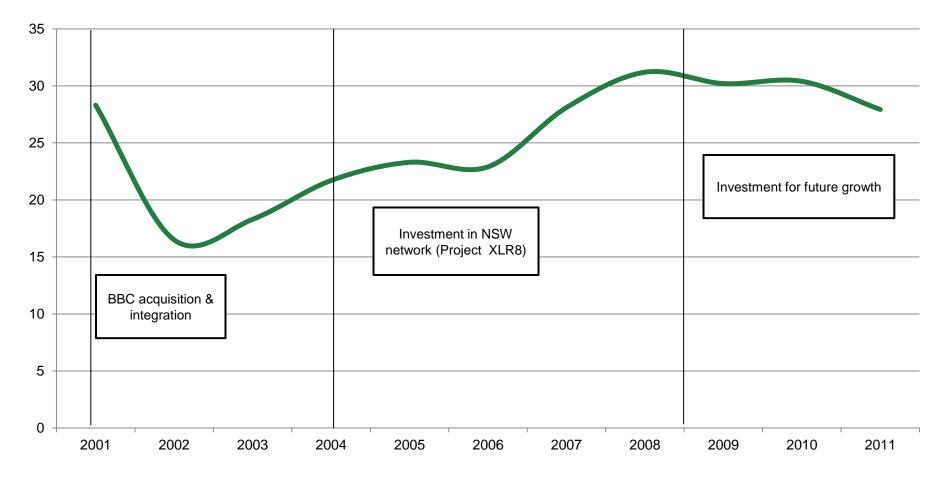
Home Improvement &



Capital management



Return on Capital (%) FY2001 to FY2011







Current trading & outlook

- 9 months to 31 March 2012
 - Store sales growth of 6.3% (3Q growth 4.7%)
 - YTD store-on-store growth of 4.0% (3Q growth 2.6%)
 - Good commercial sales growth
- Strong transaction growth
- Good performance despite
 - Deflationary impacts
 - Challenging trading conditions





Home Improvement &

Office Supplies

Positioned for continued growth

- \$42 billion market
- Strong customer loyalty & trust
- Significant growth opportunities through multiple drivers
 - Service
 - Network expansion & store reinvestment
 - New categories & merchandising
 - Commercial
 - Value
- Committed, engaged & energised team
- Strong cost disciplines & productivity improvements
 - Fueling the productivity loop





Home Improvement &

Office Supplies



- 1. Bunnings
- Background & market trends
- Strategic agenda
- Current trading & outlook
- 2. Officeworks
- Background, market & capability
- Strategic agenda
- Current trading & outlook
- 3. Q&A









Home Improvement & Office Supplies

76

Background

1994 2003 2004 2005 2007 Officeworks VIKING Officeworks Business Direct Wesfarmers First store opened in **Officeworks acquires** Harris Technology becomes Officeworks' online business Wesfarmers acquires **Richmond, Victoria** Viking part of Officeworks & Viking merged Officeworks

1990s

- Big box office supplies
- B2B focused
- EDLP

By end of 2007

- Strategy off track
- Deep 'hi-lo' pricing
- Smaller store sizes
- Compromised range
- Losing customer trust

2008 - 2012

- Category killer focus
- EDLP position
- Rebuilding trust
- Wider customer base
- Every channel focus







Market trends & environment

- Changing consumer behaviour
 - Increased use of technology to shop any time, any place
 - Stronger understanding of relative value
 - Global price transparency
- Tight trading conditions
 - Deflationary headwinds
 - Strong price competition





Home Improvement &

Office Supplies



Strategic platform

Home Improvement & Office Supplies





Market size

Home Improvement & /79 Office Supplies /79

- Total addressable market > \$30 billion
- Wide spread of competitors across each category
 - Servicing retail & B2B customers
 - Rapidly changing competitive environment
 - Highly commoditised product base

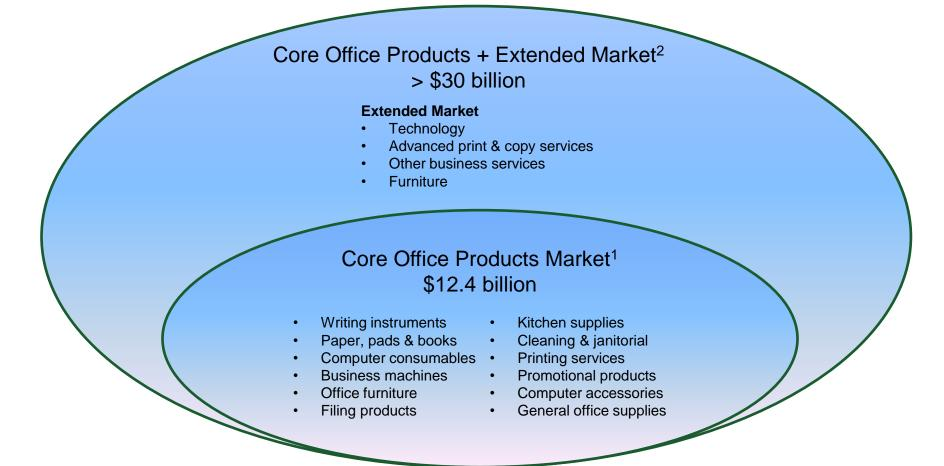






Market size

80



⁽¹⁾ 2010 – 2012 Office Products in Aust, Penfolds Research ⁽²⁾ Officeworks Estimate







Competitive landscape



- Multiple competitors
- Commoditised products
- Variety of formats
 - Pure play online
 - Category specialists
 - DDS / Supermarkets
 - Category killers
 - Direct to market suppliers







Home Improvement & Office Supplies

Every channel capability



Every channel capability

Officeworks

Officeworks Store Network





- Well known & trusted brand
- 139 stores 3 core footprints
- Retail & business customers
- 8 10 new stores p.a.
- Strong FY13 pipeline
- Format innovation
 - CBD
 - Regional
 - Upgrades







Every channel capability

84

Officeworks

www.officeworks.com.au





- Largest trading 'store'
- Mobile & social media enabled
- Continued investment driving:
 - 20 million visitors per year
 - Retail & B2B customer growth
 - Sales growth 20% +







Every channel capability



Officeworks

Ph. 1300 OFFICE (633 423)





- Call centres
- Focus on outbound sales
- Rapidly expanding sales force:
 - SME
 - Education
 - Corporate







Home Improvement & Office Supplies

Every channel uniqueness



- Face-to-face service
- Services e.g. print & copy
- Convenience / immediacy
- Interactivity / classes
- Kids area, meeting rooms
- Click & collect
- Community involvement

Officeworks



- Convenience / ease of use
- Free same day delivery¹
- No hidden fees
- Mobile sites
- Facebook
- Tailored websites
- Online visibility of store stock on hand



- Personal contact
- Guidance & help
- Convenience

⁽¹⁾ Order > \$55 before 11:00am

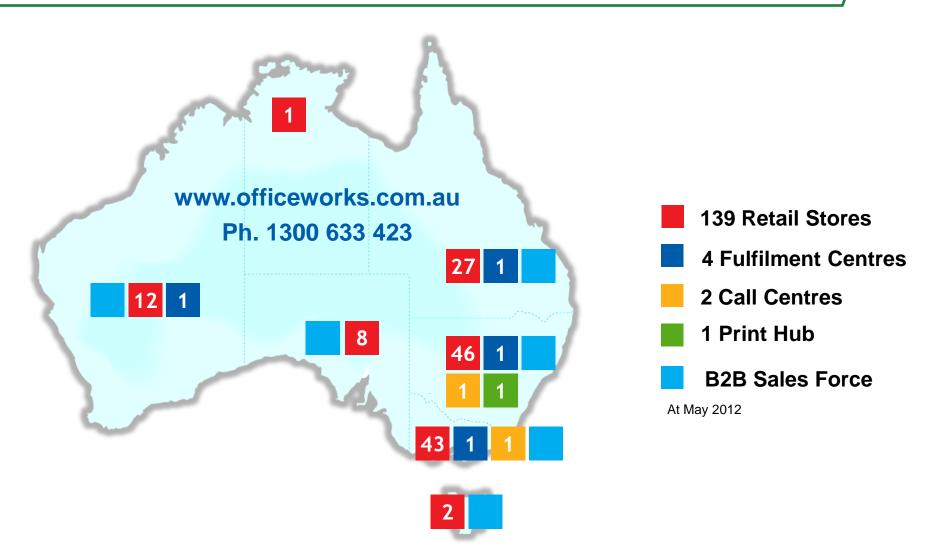




Home Improvement & Office Supplies

87

Every channel presence











Strategic agenda update

- Evolve our customer offer
- Improve our customer service
- Team development & engagement
- Reduce complexity & CODB¹
- Drive sales & profitability



Home Improvement &

Office Supplies

⁽¹⁾ Cost of Doing Business







Evolve our customer offer

- Expand services & solutions offer
 - Office Fit Out
 - Pack, Post & Send
- Print & Copy enhancements & expansion
- Improve & grow furniture offer
 - Commercial furniture range
- Extend price leadership
- Continue to deliver widest range



Home Improvement &

Office Supplies





Improve our customer service

- Expand B2B service
 - Account Managers
 - Sales Reps
- Consistent customer service
 - Simplified returns
- Further improvement in stores
 - Specialist knowledge in key categories
 - In-stock
 - Coverage



Home Improvement &

Office Supplies







Team Development & Engagement

- 'Gain share' philosophy
- Targeted talent management
 - Career / succession planning
 - Future leaders program
 - Senior leaders development
- Health & wellbeing focus
- Diversity programs







92

Home Improvement &

Office Supplies

Reduce complexity & CODB

- Incremental supply chain improvements
- Year-on-year improvement in shrinkage
- Back office cost savings & process improvements
- Re-invest hours saved into customer service
- Ongoing focus on removing costs & complexity







Home Improvement &

Office Supplies

Drive sales & profitability

- Continued every channel enhancement
 - Network enhancement / expansion
 - Ongoing improvement in online offer
- Expected growth categories
 - Catering & cleaning
 - Tablets & smart phones
 - Furniture
 - Services
 - Print solutions & services



Home Improvement &

Office Supplies





Trading update

Q3 Sales Results

- Headline sales +2.5%, YTD +1.3%
 - Strong transaction & unit growth
 - Lower average sale
 - Deflationary headwinds
- Store sales +1.1%, YTD +0.5%
 - 3 new stores, 3 upgrades¹
 - 139² store network with 42% trading under new format
- Online sales +33.8%, YTD +23.6%
 - OW Business team building capability & customer relationships







Outlook

- Challenging market conditions
 - Continued uncertainty weighing on customer sentiment
 - Competitive pressure on sales & margin
- Focus on executing strategic agenda



Home Improvement &

Office Supplies





Questions







Target Dene Rogers Managing Director

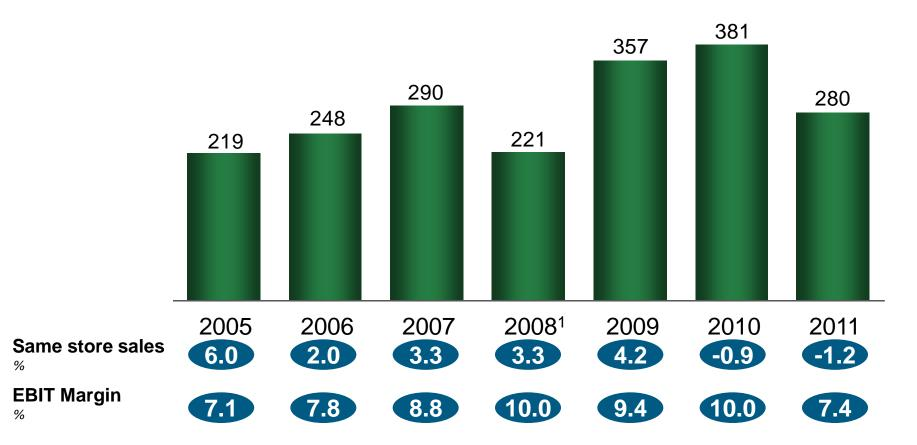




Target is embarking on a 4 year turnaround to
transform into a sustainable growth companyTarget

Target EBIT

\$ millions



⁽¹⁾7 months of Wesfarmers ownership 23 November 2007 – 30 June 2008



The vision is to become the leading mid-tier department store



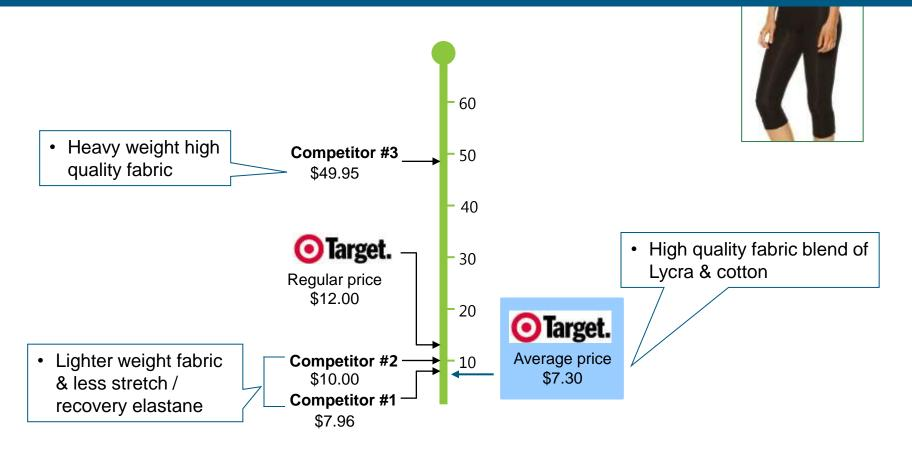




Often Target's prices are lower, yet the quality is superior

Target / 101

LADIES 3/4 LEGGINGS



Note: Average price based on Target's price for the product over the last 20 weeks Source: Price checks of competitor stores



Target's average prices are currently at, or justTargeta little higher than the deep discount stores/

PRICE COMPARISON ANALYSIS OF TYPICAL BASKETS OF AUSTRALIAN SHOPPERS

Teen girl

Puffy sleeved shirt

Long black legging

Hair straightener

Pyjama pants Glee Season 1 CD

AR

Mum

- White cottontail briefs
- Bra
- 2-pack socks
- · Girls basic leggings
- Women's pyjama pants



- 2 pack opaque tights
- Bonds printed bikini
- Floral sleeveless dress
- Work pants
- Cut-off shorts
- Lightly padded bra

Total basket (In A\$, Comparing the in-market prices¹ of major Australian Department stores)



⁽¹⁾ Includes both regular-priced & promotional purchases Source: Price checks conducted during February 2012



Target's quality is superior to the deep discount stores

QUALITY COMPARISON: LADIES LIP ELASTIC SINGLET EXAMPLE



Price comparison

Competitor 1 \$6.97

Target. \$9.00

Quality & features of Target's product

- Tighter knit construction provides greatest stretch & best recovery for superior fit
- ✓ 17% heavier-weight fabric & fabric content (40 single cotton yarn; 20 denier elastane) for extra comfort & softer hand feel
- ✓ Single sizing for best fit, look & comfort (size 10 v size 10-12)
- ✓ Double stitching
- ✓ 8% longer body length
- ✓ 7% wider straps



The mid-tier position is a focus on a holistic definition of value

Target / 104





Target / 105

Four year transformation

	FIX THE BASICS: YEARS 1 & 2	POSITION FOR SUSTAINABLE GROWTH: YEARS 3 & 4
1 Strengthen mid-tier	Reset value perception from 'price' only to 'style, quality & experience equals value'	 Reinforce 'Target Tested' branding & improve fashion reputation
	 Expand 'Target Essentials' range of everyday value pricing 	 Optimise everyday value pricing model Excellence in product differentiation & innovation via design
	 Develop & launch customer segment strategies 	 Accelerate customer segment strategies Embed customer trust & loyalty
Online & store network	 Launch the omni / online business Lock in key store sites 	 Expand online business Roll out new store model strategy Launch new in-store experiences
3 Direct sourcing	Increase direct sourcing & reduce expenses	Maximise direct sourcing
4 Re-engineer Supply Chain	 Restructure the supply chain Renew IT systems 	 Maximise pull replenishment Sustainable lower inventory
5 Build organisation capabilities	 Develop customer insights capabilities to breed innovation Align organisation to the strategy Recruit top leaders 	 Upgrade IT systems Continued capability improvements Reinforce culture of efficiency & empowerment



1Strengthen mid tier position: focus on quality

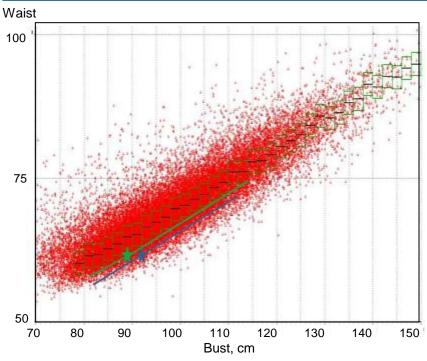
OVERVIEW

- Fit is the biggest reason for apparel purchase dissatisfaction, e.g. 25-30% of online apparel is returned
- Target is investing in a national sizing study, the first & largest of its type in Australia using 3D technology
- Preliminary data (based on normalised US data) suggest only 59% of younger, & 50% of mature women will find a good fit at Target. After recommended resizing, ~95% will find a good fit



EXAMPLE: RECOMMENDED SIZING CHANGE FOR LADIES REGULAR TOPS (AGED 30 – 60)

Target



- Red dots: Population by size
- Blue line: Target's current size profile (e.g. size 12)
- Green line: Recommended move in Target's sizing profile to capture more customers



OStrengthen mid tier position: focus on experience

TARGET BRANDS: EVERYDAY BRA EXAMPLE



Keys to success

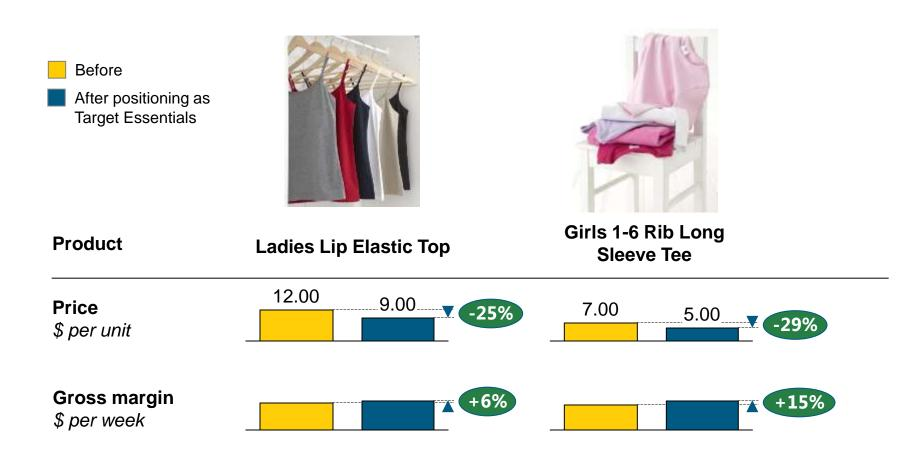
- From customer insight sessions, let customers assess price/quality/value of Target vs. competitor bras
- Ask customers what in-store experiences are key to buying with confidence – *"it's a bra that is* comfortable"
- To ensure comfort, offer bra fitting services or self-fit in-store with service comparable to Myer & David Jones



Target / 107

O Strengthen mid tier position: Target essentials

TARGET ESSENTIALS PILOT RESULTS

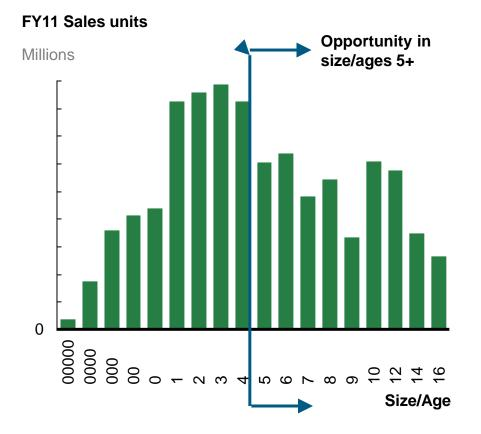




Target / 108

Ostrengthen mid tier position: A customer segment focus will open new growth opportunities

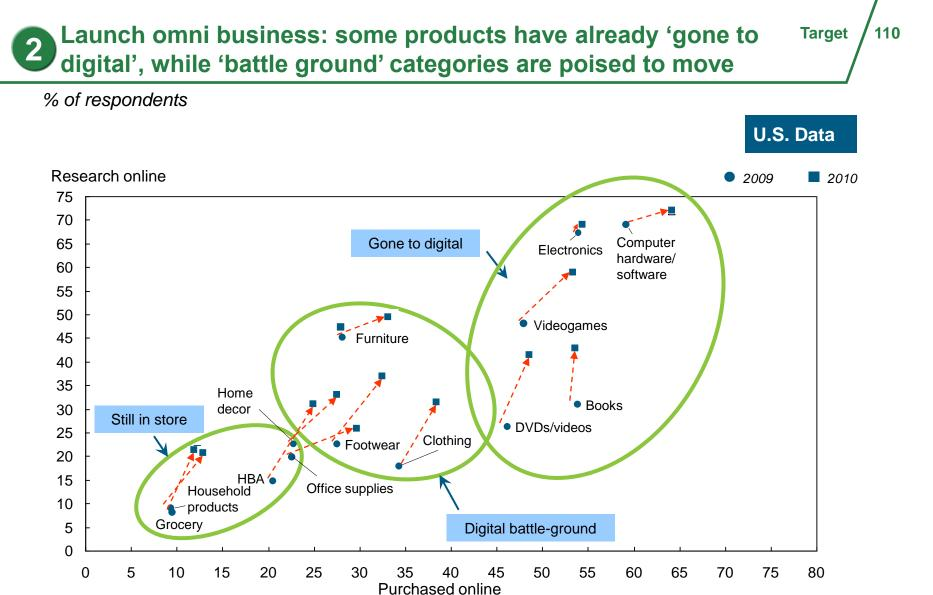
CHILDREN'S APPAREL EXAMPLE: NUMBER OF UNITS VERSUS SIZE



- Sales & number of units decrease noticeably above size 5 (aged approximately 5 years old)
- At age 5 children begin to become independent & exercise their own choices
- Target communicates to parents / grandparents via the catalogue, but has not been developing relationships directly with kids
- Social media, kids TV channels, branding icons such as Disney represent new relationship-building opportunities

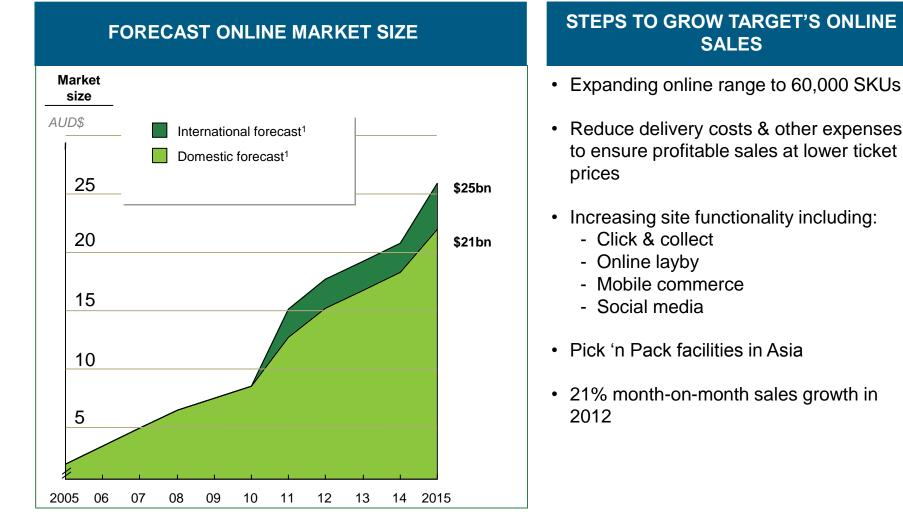


Target / 109



Source: McKinsey US Consumer survey, 2009 & 2010



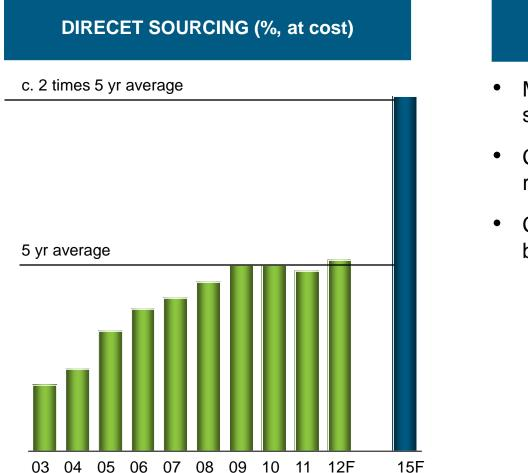


⁽¹⁾ Mid-growth figures.

Source: Forrester, Morgan Stanley Research; Citigroup; Bain; CCi



3 Increase direct sourcing



ACTIONS

- Maximise percentage of direct sourcing
- Continue to diversify sourcing base & reduce reliance on China
- Consolidate factories to increase scale benefits



4 Re-engineer supply chain

- Move from 'push' to 'pull' replenishment model which entails new IT & processes
- Currently only 18% of SKUs on 'pull' replenishment, ramp up quickly
- Create a regional network of DCs vs. a national single DC now
- Reduce lead times & enable 'fast fashion'
- Reduce handling & labour costs by operating from Asia
- \$30 million to \$40 million restructuring costs in FY12







Target / 113

5 Build organisation capabilities: Implement customer insights

Product – Moda

'It's not simply a question of cutting everything bigger. I want clothes that have shape & fit too.

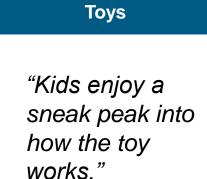
"We don't want to wear tents."



Marketing -Bra Fitting Campaign

"I like the fact that you also show the fuller figure as it then shows that a wide variety is available for all."





In-store -





Sustainability & community

SUSTAINABILITY

- Reduce carbon footprint
- Focus on Ethical Sourcing
- Carbon Tax preparedness

COMMUNITY

- National partnerships
 - The Alannah & Madeline Foundation: Buddy Bag program
 - Sids & Kids: Red Nose Day merchandise
 - St John: Kids safe first aid courses
 - Uniting Care: Operation Santa gift giving appeal
 - Kids Teaching Kids: Gold sponsor of educational/environmental programs
- Local store program provides empowerment to support important community initiatives





Outlook

- Customers expected to continue to seek
 value & not just lowest price
- Competitive intensity in store & online will not abate
- New strategic agenda expected to be implemented over 4 years
- Key programs launched to drive improvement in performance





Target / 116

Questions







Kmart Guy Russo Managing Director







Kmart's vision



Where families come first for the lowest prices on everyday items



1,000 mums campaign





Kmart is helping mum & her family





Kmart's strategy





Low prices across the store









Driving lowest cost





Kmart / 124

.

rice

Building partnerships with suppliers







Kmart / 125

CE

Promoting volume









Our commitment to quality products





P roduct

More customers, more often

Kmart / 128



IRRESISTIBLY LOW PRICES. EVERYTHING. EVERY DAY.





Lower than ever, every day







'Lower than ever' campaign





Continued investment in our fleet









Increasing service efficiency







Investing in our team







Team member clothing offer







A strategy that creates value



135






Customers underpin every decision







Kmart is committed to sustainability





137

Kmart



Kmart is committed to ethical sourcing

Kmart / 138

ustomer





Giving back to communities






KTAS building for growth





Discovery & renewal always continues





- Continue to connect customers with the new Kmart
- Lead on price & value
- Continue to source at lowest cost
- Improve stock flow & availability
- Drive a low cost culture
- Always focus on team safety





Inside Kmart







Where families come first for the lowest prices on everyday items



Questions







Resources Stewart Butel Managing Director





Wesfarmers Resources

- Two world-scale coal mines
- Global markets with majority of exports to Asia
- Curragh QLD (100%)
 - Metallurgical coal for steelmaking worldwide
 - Steaming coal for domestic power generation
- Bengalla NSW (40%)
 - Export steaming coal for Asia





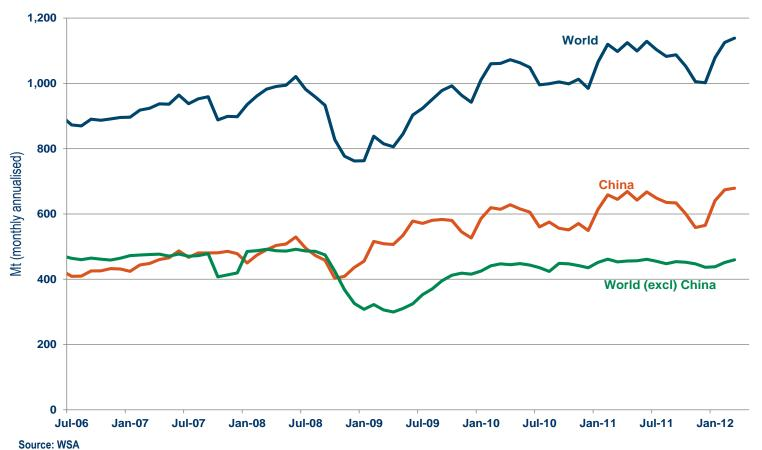


Business environment

- Metallurgical coal US\$ price reductions for April June quarter
- Recent signs of recovery in metallurgical coal market
 - Increasing demand from Asian mills
 - Continued constrained supply from Australia
- Uncertain economic conditions in Eurozone
 - A\$/US\$ exchange rate volatility
- Ongoing tight labour market & industry cost pressures
- Long-term metallurgical coal outlook remains favorable
 - Driven by demand growth in India & China



Production world pig iron



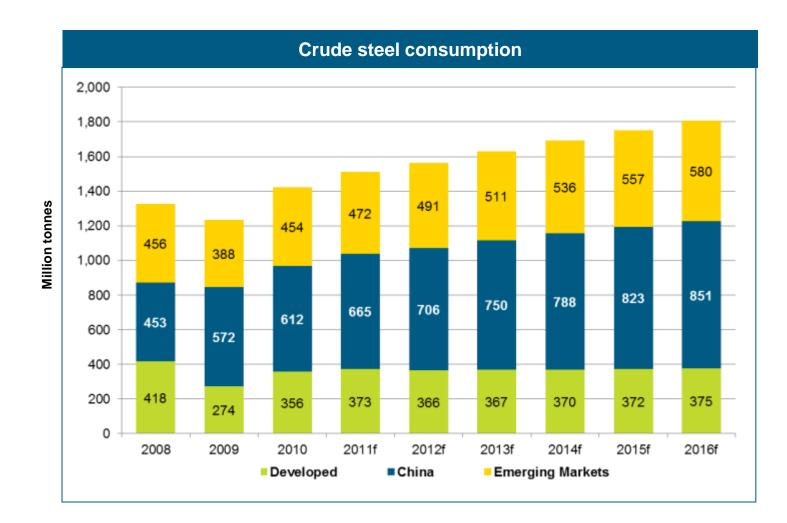
Blast Furnace Iron Production



Resources / 149

Resources / 1

Global steel demand growth



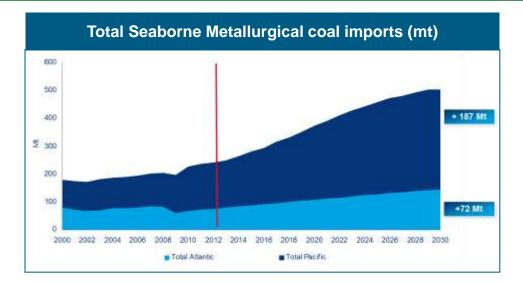
Source: Worldsteel, Macquarie Research, January 2012



150

Resources / 151

Metallurgical coal demand outlook



- Growth in emerging economies expected to drive demand for steel
- Forecast to push seaborne met. coal imports from 240mt (2012) to 498mt by 2030

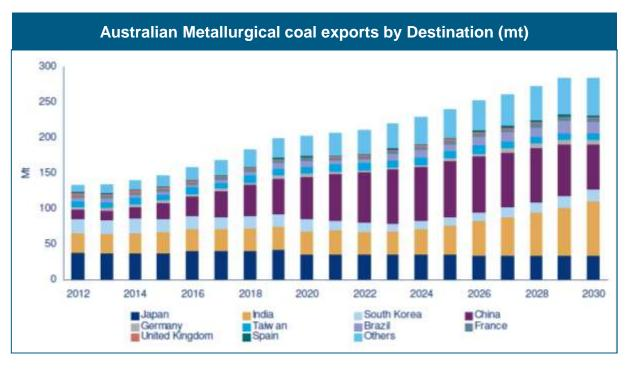
- China's seaborne imports are expected to peak at 111mt in 2025 & taper as steel intensity slows
- India's import demand is expected to continue to grow to 2030 when it will reach 133mt
- Brazil's imports are expected to grow from about 15mt in 2011 to 42mt in 2030

Source: Wood Mackenzie Coal Market Service 2012



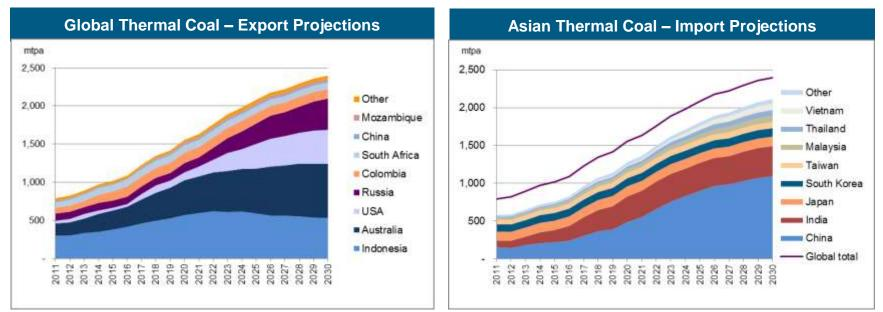
Metallurgical coal demand outlook

- Total Australian exports are forecast to grow from 132mt to 284mt between 2012 & 2030
- Exports to China are expected to peak in 2025 at 78mt
- Indian purchases are forecast to begin to increase significantly, as China's imports slow, reaching 76mt in 2030





Steaming coal demand outlook



Source: Wood Mackenzie Coal Market Service 2012

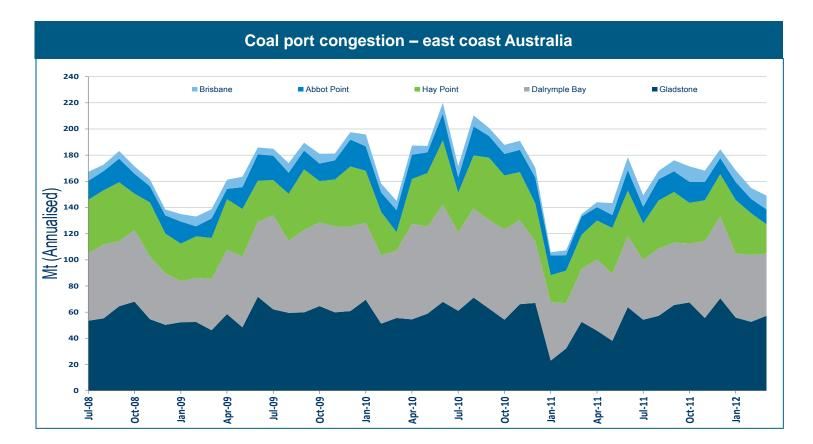
Source: Wood Mackenzie Coal Market Service 2012

- Strong import demand growth from China & India
- Import demand growth from Taiwan, South Korea, EU-15 is likely to be subdued
- Indonesia & Australia to maintain their position as the main suppliers



2011 Queensland floods

• Difficult recovery from supply side impact

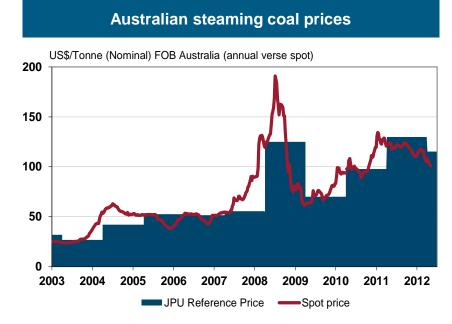


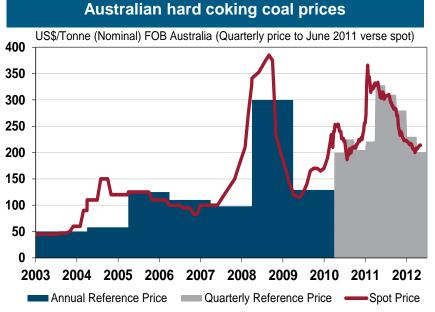
Source: Shipping data, McCloskey, January 2012



Resources / 154

Australian coal market prices

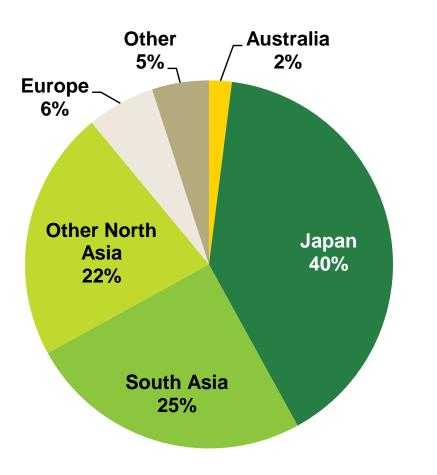






Source: Energy Publishing

Metallurgical coal sales by destination FY12



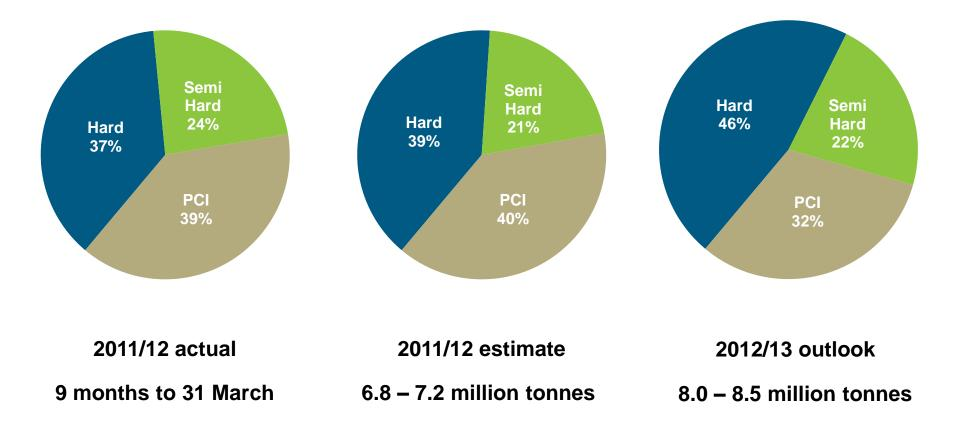




Queensland Japan Chamber of Commerce & Industry Export Excellence Awards - Winner



Curragh export metallurgical sales product mix





Resources / 157

Mine	Beneficial Interest	Coal Type	YTD ended ('000 tonnes)	
			Mar-12 Mar-11	
Curragh, QLD	100%	Metallurgical	4,872 4,130	
		Steaming	2,174 1,817	
Bengalla, NSW ¹	40%	Steaming	1,576 1,707	
Total ¹			8,622 7,654	

⁽¹⁾ Wesfarmers attributable production



Resources strategies

Strategy	Comments
Current mine optimisation	 Curragh expansion to 8.0 - 8.5mtpa export capacity expected Q4 FY12 Bengalla expansion to 9.3mtpa ROM capacity completed
Cost control	 Industry cost pressures continue Sustained international cost competitiveness is key Target of sustainable lowest cost quartile cost structures for both HCC (Curragh) & export steaming coal (Bengalla)
Expand existing mines	Curragh feasibility study Next stage expansion to 10.0 mtpa export capacity Bengalla feasibility study Next stage expansion to 10.7mtpa ROM capacity
Extend product & market reach	 Evaluate acquisitions that offer economies of scale or downstream benefits Brownfield growth opportunities
Sustainability	 Improved safety performance Environmental performance Community engagement



Curragh mine cash costs by process flow **Resources** Indicative – from overburden removal to train load-out

160



Cost inputs include fuel & labour

cost inputs include: labour, mining equipment, spare parts & consumables

COAL MINING

Ц С С

OVERBURDEN

11% Coal processing includes: CHPP processing of ROM coal ('washing') to create a 'finished' saleable product

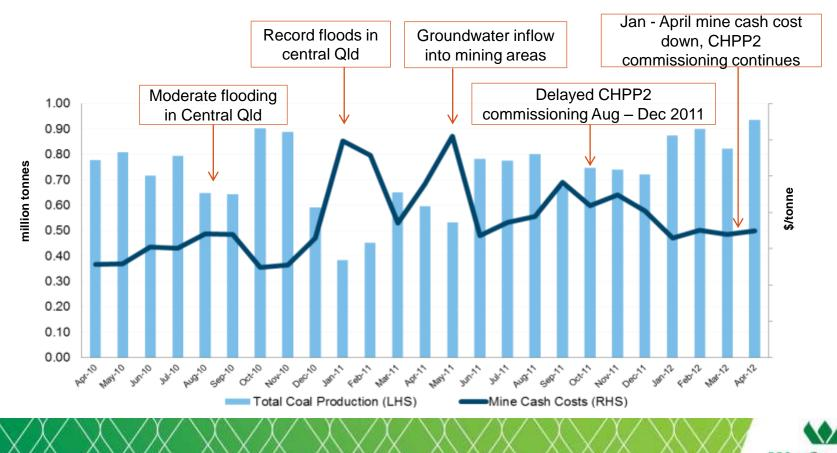


13% Site-based support costs: Mining tenement maintenance Environment Insurance Geology, engineering & planning Site management & HR MRRT & carbon tax preparation



Curragh ongoing cost-control focus

- Underlying mining cash costs have increased 30% 35% in the past 24 months
- Encouraging 2H12 progress in ongoing challenging environment



Curragh ongoing cost-control focus

- Finalise commissioning of CHPP2¹
 - Expected Q4 FY12
 - Increased throughput for efficient use of fixed cost base
- Cost control focus
 - Mining & processing practices
 - Equipment utilisation & productivities
 - Procurement optimisation on key input costs
 - Contractor usage & roles
 - Best practice benchmarking study underway
- Tight labour market conditions & broader industry cost pressures continue
 - Australia HCC FOB cash costs have increased c.70% since 2007²
 - High cost inflation for contractors, parts, consumables & power
 - Carbon tax impost in FY13

⁽¹⁾ CHPP: Coal handling preparation plant ⁽²⁾ Based on industry benchmarks



163

Curragh mine expansion

- Wesfarmers approved in November 2009 the investment of \$286 million to expand Curragh metallurgical coal exports to 8.0 – 8.5mtpa
- Commissioning of CHPP2 is well advanced
- Process throughput & yield improving
- Practical completion expected in Q4 FY12
- Capital expenditure within budget





Wiggins Island coal export terminal (WICET)

- Construction of Stage 1 of WICET (27mtpa) underway
- First coal shipments target 2H CY14
- Curragh share of capacity is 1.5mtpa
- Curragh above & below track rail capacity secured
- Capacity underpins potential expansion of Curragh to 10mtpa export capacity

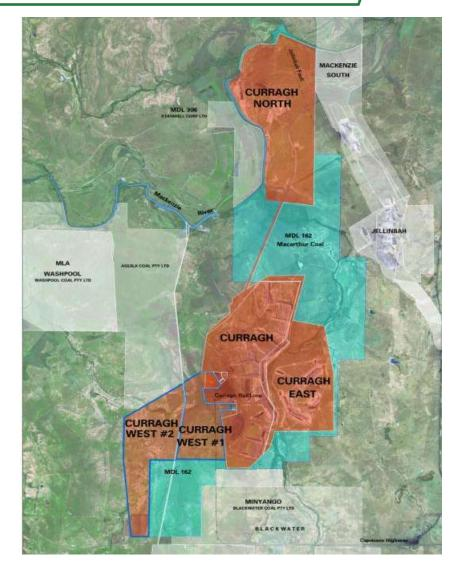




Resources / 164

Curragh expansion study to 10mtpa

- Feasibility study ongoing
 - Subject to satisfactory returns on current expansion project
 - Additional overburden & coal mining capacity
 - Increased processing capacity with new CHPP2
 - Coal stockpile upgrade
- Potential to expand Curragh to 10mtpa export capacity from 2H CY14
 - Wiggins Island port capacity secured
 - Rail capacity secured
- Target feasibility study completion 2H CY12





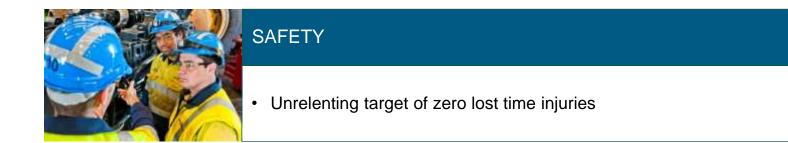
Bengalla expansion – Stage 2

- Expansion to 10.7mtpa ROM tonnes through 2 stages:
 - Stage 1: 9.3mtpa ROM
 - Stage 2: 10.7mtpa ROM
- Stage 1 expansion now completed
- Project cost within budget
- Stage 2 feasibility study ongoing





167





ATTRACT, ENGAGE, RETAIN

 Provide a safe, stimulating & ethical working environment that encourages high levels of personal & professional development



CARBON & ENERGY MANAGEMENT

- Energy intensity up 3.1% & greenhouse gas emissions intensity down 2.2% in FY11
- Dewatering energy draw & expansion activities at Curragh will constrain unit intensity performance for FY12



Sustainability



ENVIRONMENT

- Water use for FY11 was down 20% on 2010
- FY11 land rehabilitated 36.2 hectares



CITIZENSHIP & COMMUNITY

- Reporting & accountability annual divisional Sustainability Report
- Community contributions through both direct economic contribution & community support



INDIGENOUS EMPLOYMENT

- As at January 2012 self-identified Aboriginal employees make up 2.8% of the workforce
- Curragh supports The Salvation Army Employment Plus program which sees 10 Aboriginal trainees on-site at Curragh



FX hedging profile 30 April 2012

	CURRAGH			BENGALLA	
Year end 30 Jun	Current US\$ sold forward (US\$m)	Average A\$ / US\$ hedge rate	Year end 30 Jun	Current US\$ sold forward (US\$m)	Average A\$ / US\$ hedge rate
2013	750	0.87	2013	191	0.91
2014	465	0.86	2014	133	0.89
2015	294	0.85	2015	100	0.86
2016	162	0.90	2016	73	0.89



Resources outlook

- FY12: Curragh 2H earnings affected by delay in expansion project completion
 - Practical completion of CHPP2 expected in Q4 FY12
 - Estimated full-year export sales mix (HCC 39%; Semi-hard 21%; PCI 40%, including unwashed high-ash PCI)
 - Stanwell royalty estimate A\$205 \$215 million for FY12 assuming average A\$:US\$ of \$1.00 for May & June
- FY13: Forecast Curragh metallurgical sales of 8.0 8.5mtpa
 - Estimated sales mix (Hard 46%; Semi-Hard 22%; PCI 32%)
 - Stanwell royalty estimate A\$180 \$195 million for FY13 assuming A\$:US\$ of \$1.00
 - Industry cost pressures expected to remain



Questions





Chemicals, Energy & Fertilisers Tom O'Leary Managing Director







	Business	Geography	Sector	Key Customers
CSBP	Ammonia	WA	Nickel, AN	BHP, Minara, internal
CSBP	Ammonium Nitrate (AN)	WA	Iron Ore, Gold	Dyno Nobel, Downer, Rio Tinto, Orica
Q N P (50%)	Ammonium Nitrate (AN)	Qld	Coal	BMA, AngloCoal, Rio Tinto
ACR (75%)	Sodium Cyanide	WA/Global	Gold	Newmont, Barrick
	PVC Resin / Specialty Chemicals	Vic/Aust	Construction	Iplex, Vinidex, Pipemakers
KleenheatGas	Gas Production & Distribution	WA/Aust	Residential, Transport, Industrial	Gas distributors, resources, engineering, residential, leisure, autogas, transport, power generation
AIR LIQUIDE VESTERN AUSTRALIA (40%)	Gas Production & Distribution	WA/NT	Industrial & commercial	TiWest, BHP Nickel West, BOC, oil & gas, gold mining
CSBP	Fertilisers	WA	Agriculture	Landmark, independent distributors



Health, safety & the environment

Health & Safety

- Ongoing investment is driving improved health & safety performance
- Development & trial of new approaches to safety leadership & safety culture evolution
- Continued focus on importance of process safety

Environment

- Positive results from abatement technology in AN plants (CO2 equivalent emissions)
- Continued focus on energy efficiency & minimisation of water use across all businesses
- CSBP recognised for sustainability initiatives
 - FIFA Environment Award
 - Most Sustainable Company Kookaburra Award



Chemicals, Energy

& Fertilisers





/ 174

175

Ammonium Nitrate

- Explosive-grade Ammonium Nitrate (AN) growth in Western Australia (WA) of 10%+ p.a. over past 5 years
- Demand driven by iron ore production growth - forecast to remain strong in the medium to long term
- CSBP facilities servicing WA based customer operations since 1960s
- Excess production, when available, sold into export market or fertilisers (Flexi–N)

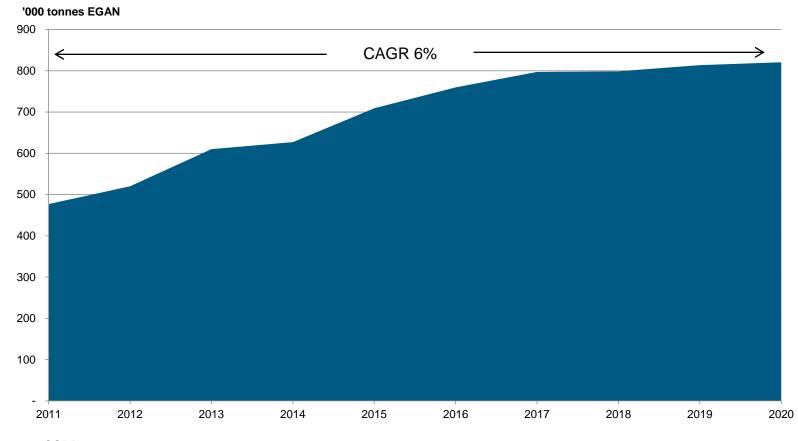


 Construction commenced to expand current production capacity from 520ktpa to 780ktpa. On track to be operational during H1 CY14



Market update – Chemicals

CSBP's projected WA explosives grade AN (EGAN) demand in 2020 is 820 ktpa



Source: CSBP



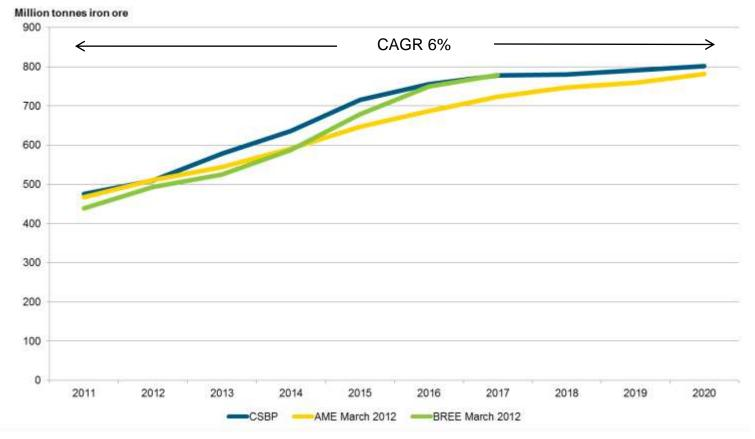
Chemicals, Energy

& Fertilisers

176

Market update – Chemicals

CSBP's projected iron ore production growth is broadly in line with third party sources



Source: AME Group, Bureau of Resources & Energy Economics

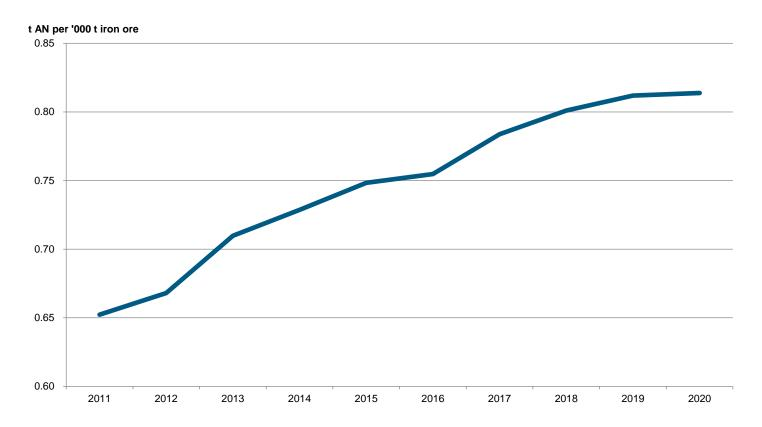


Chemicals, Energy

& Fertilisers

177

CSBP's projections include an increasing intensity of EGAN use driven by increasing strip ratios & explosives use



Source: CSBP



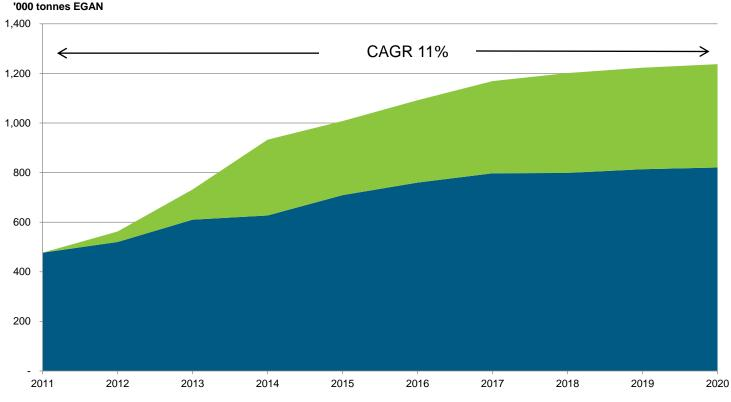
178

Chemicals, Energy

& Fertilisers

Market update – Chemicals

Projected WA EGAN demand would grow to 1,240 ktpa if all announced iron ore projects proceeded



Incremental EGAN demand





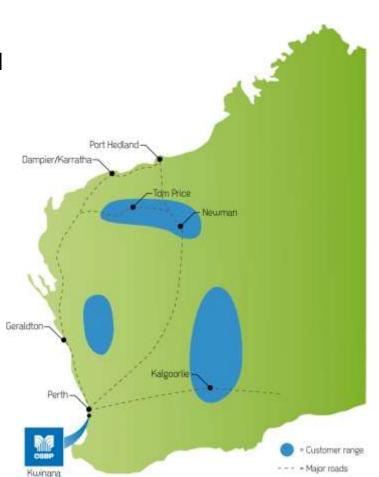
179

Chemicals, Energy

& Fertilisers

AN3 expansion

- Kwinana plant well placed to service WA based customers, while optimising capital investment requirement
- Off-take agreements in place underpin investment
- Budgeted investment of \$550 million, plus capitalised interest
- Long lead items (ordered in June 2011) due to commence delivery from mid CY12
- Earth works largely complete
- Expansion on track, at this early stage



Chemicals, Energy

& Fertilisers



Market update – Chemicals

Long lead item fabrication nearing completion



Absorber tower



Chemicals, Energy

& Fertilisers

Reactor/ boiler

Reactor/ boiler



Market update – Chemicals

Chemicals, Energy & Fertilisers

Site works as at early May 2012

- Nitric Acid tank bund complete
 - Piling work underway





Ammonia

- Good production outcomes, including major (3 yearly) shut down completed ahead of time & budget in 1H FY12
- Stable demand from nickel customers, notwithstanding nickel pricing, with excess product consumed by AN business
- Ammonia price outlook underpinned by swing producers in Eastern Europe

Sodium Cyanide

- Increased demand from local WA based gold producers
- Detailed engineering underway for up to 20% debottlenecking / expansion opportunities
 - Seek funding approval (~ \$15 million) in coming months, operational Q3 FY14





Chemicals, Energy

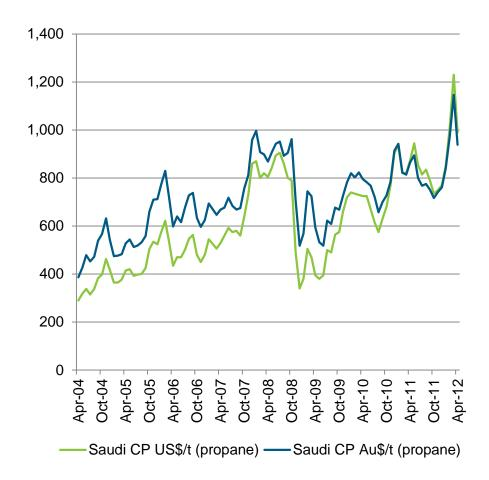
& Fertilisers

Chemicals, Energy & Fertilisers

184

Kleenheat

- Record Saudi CP prices experienced in March 2012 driven by the cold northern hemisphere winter, Asian growth & Middle East supply disruptions
- Deterioration of LPG production economics (declining LPG pipeline content & higher gas input costs) as expected
- Challenging domestic market conditions in the Autogas, Industrial & Commercial sectors





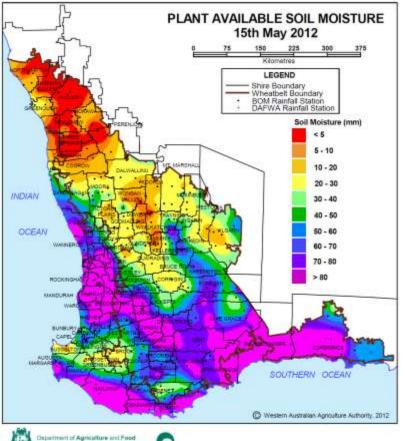
Chemicals, Energy & Fertilisers

185

Market update

Fertilisers

- Average terms of trade for farmers in 2011, with high yields offsetting poor commodity prices
- Good opening rains received in early May 2012, enabling most areas to commence seeding programs
- Nutrient usage per hectare set to improve following low application rates & high yields in 2011
- More marginal returns for cereal producers expected to limit overall crop plantings despite widespread seasonal break





Key strategies update

Chemicals, Energy & Fertilisers

186

	Strategy	Update
CHEMICALS	AN3 Expansion	 Board approval received in December 2011 On track to commence production in 1H CY14 Contracts executed to underpin capital investment On track, at this early stage, to deliver on time & on budget (\$550 million budget plus capitalised interest)
	Growth	 Explore & evaluate further opportunities to debottleneck/ increase capacity SCN expansion opportunity at detailed engineering stage
	Continuous improvement	 Continued focus on cost & process efficiency / utilisation of assets & business processes
KLEENHEAT	Growth	 Market share position maintained in a soft market Grow LNG sales into heavy duty vehicle market – APG¹ trials, east coast refuellers & power generation markets
	Returns from existing businesses	 Cost & productivity improvement programs underway Major plant shutdown successfully completed & turbine upgrades implemented

⁽¹⁾ American Power Group



Key strategies update

Chemicals, Energy & Fertilisers

	Strategy	Update
FERTILISERS	Business efficiency	Investment in systems consolidation & enhancements
	Growth	 Logistics & operational efficiencies Improved pricing analysis & contract management Implementation of fertiliser use efficiency technologies
	Business model	Market share maintainedFurther customer segmentation & target marketing
DIVISION	Culture	 Continued investment: to strengthen Health, Safety & Environment culture; & in the attraction, development & retention of an engaged diverse workforce
	Growth	Evaluate opportunities to grow in existing & new markets
	Sustainability	 Community acceptance & regulatory compliance Successful implementation of abatement technology in AN Successful commissioning of regenerative thermal oxidiser Remediation & sale of surplus land (Bayswater)



Carbon pricing mechanism

- Internal preparations underway & on track for 1 July 2012 implementation
- Carbon costs largely passed through & offset by free permits through 'Emissions Intensive Trade Exposed' classification
- LPG/LNG business' carbon liabilities to be collected via the excise scheme in FY13 before transferring into the carbon price mechanism in FY14
 - Continue to advocate that domestic LPG/LNG businesses receive further & equal assistance
- Ongoing evaluation as the various stages of the carbon pricing mechanism unfold & the market adjusts



Chemicals, Energy

& Fertilisers

Chemicals, Energy & Fertilisers

Sustainability initiatives

- The importance of our people
 - Continued investment in leadership development, skills capability growth & talent management through an engaged diverse workforce
- Strong positive community partnerships
 - Ongoing investment in the communities in which we operate: Youth Focus; The Salvation Army; Clontarf Foundation; Regional Junior Cricket Program (WA)
- Other
 - Successful commissioning of regenerative thermal oxidiser to broaden phosphate rock supply alternatives





Outlook

- Well placed to benefit from continuing strong demand for chemical inputs to the resource sector
 - Potential uncertainty in major iron ore expansion projects offset by strong key customer relationships & growth from existing projects
 - Ongoing assessment of expansions, greenfield opportunities & potential for further debottlenecking
- LPG earnings dependent on LPG production economics & global prices. LPG domestic market broadly flat
- Satisfactory seasonal outlook for fertilisers
 - Follow up rains & improvement in terms of trade required for optimal performance
 - Continue to hold strong position in competitive market







Questions





Industrial & Safety Olivier Chretien Managing Director





Our business portfolio





Progress on key strategies

Substantial turnaround in performance over the past 5 years¹...

- ✓ Sales grew by \$470 million (>50% organic) to \$1.6 billion
- ✓ EBIT grew by \$82 million to \$184 million
- ✓ Range simplification from 400,000 SKUs to 210,000 SKUs
- ✓ Substantial increase in service levels: DIFOT² up from 78% to 94%
- ✓ Substantial growth in eBusiness from 10% to 25% of sales³
- ✓ Created China sourcing & supply base
- ✓ Safety: LTIFR down from 4.1 to 1.9
- $\checkmark\,$ Employee turnover down from 27% to 20% despite resources boom

⁽¹⁾ Financials relate to improvements between 2006 & 2011, for the 12 months ended 31 December ⁽²⁾ DIFOT: Delivery In Full On Time ⁽³⁾ Australian industrial & safety businesses

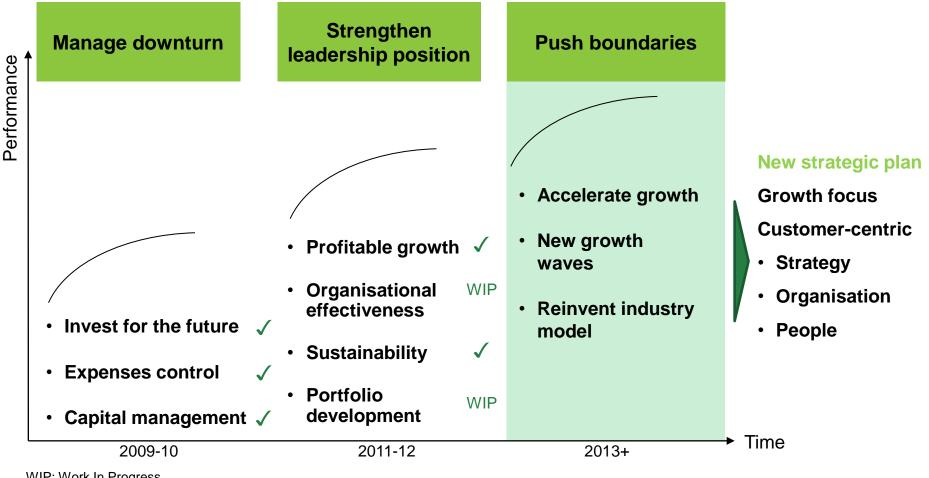


Industrial & Safety

195

Progress on key strategies

... by delivering on strategic plan initiatives





WIP: Work In Progress

196

Strategic agenda going forward

2

5

Maximise share of customer spend

Meet talent & resourcing challenges

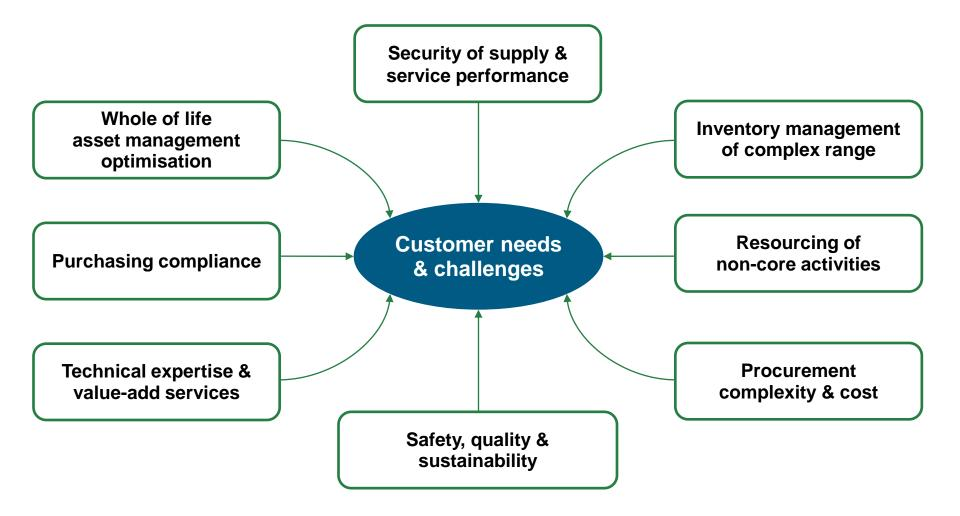
Enable growth: Efficient & customer centric organisation

Improve portfolio performance

Develop new growth platforms



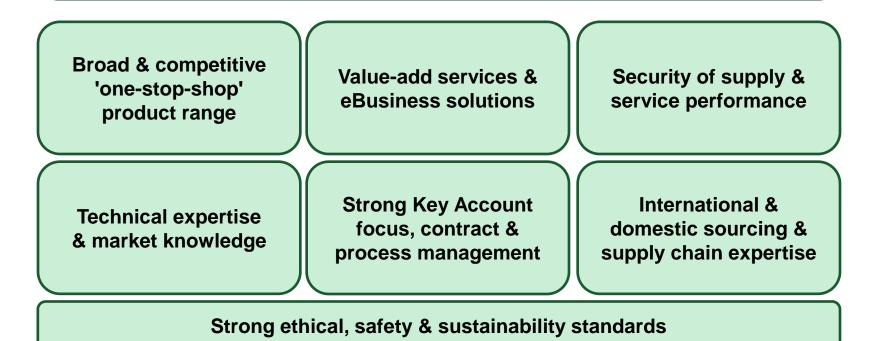
O Complex customer requirements





Industrial & Safety / 197

The trusted provider of industrial & safety supplies & services to enable our customers to seamlessly & cost efficiently run, maintain & grow their businesses





O Broadening our range

Ranging strategy & margin management

- Recent extensions include
 - Electrical
 - Mining rope
 - Own brand footwear
- Initiated full range review in Blackwoods
 - Good-Better-Best strategy
 - New products with key suppliers
 - Own brand opportunities
- Leveraging international supply chain
 - China sourcing, QA & logistics team
 - Multi-country DC (Shenzhen)
 - Customised sourcing solutions
- Marketing & merchandising support







1 Growing our services offering

On-site





Safety

Technical













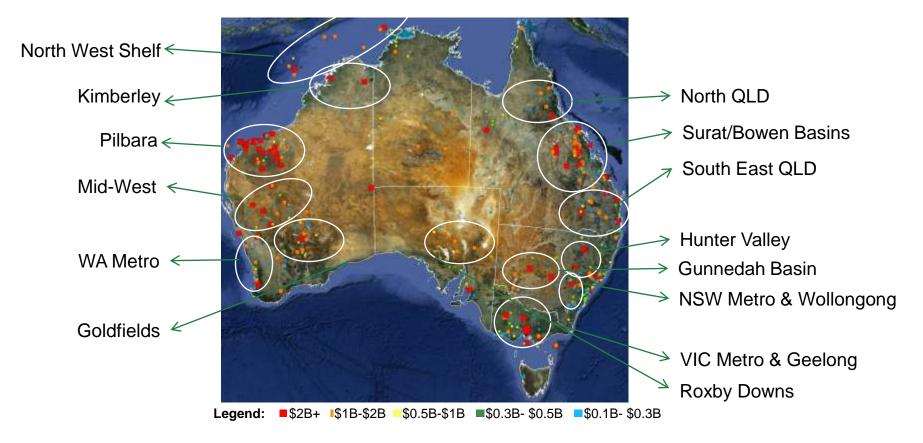




Industrial & Safety / 2

Expanding our network capacity

New openings, ongoing DC & branch expansions/relocations



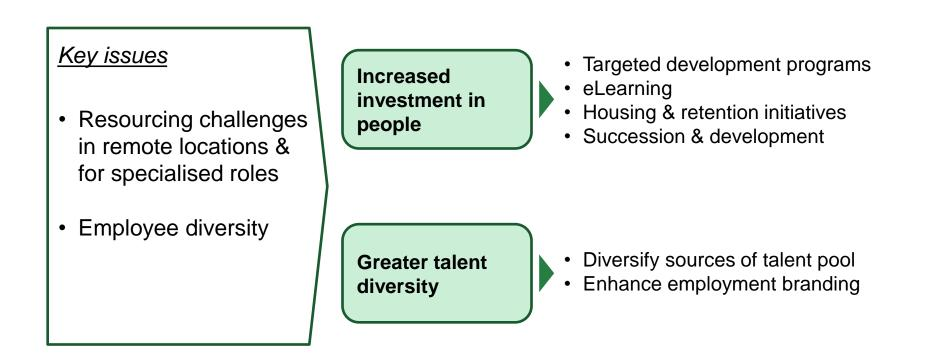
Note: Colour dots represent committed & planned capital investments Source: Access Economics. ACIF, Wesfarmers Industrial & Safety analysis



Industrial & Safety

2 Meeting resourcing challenge

Talent pool development & expansion

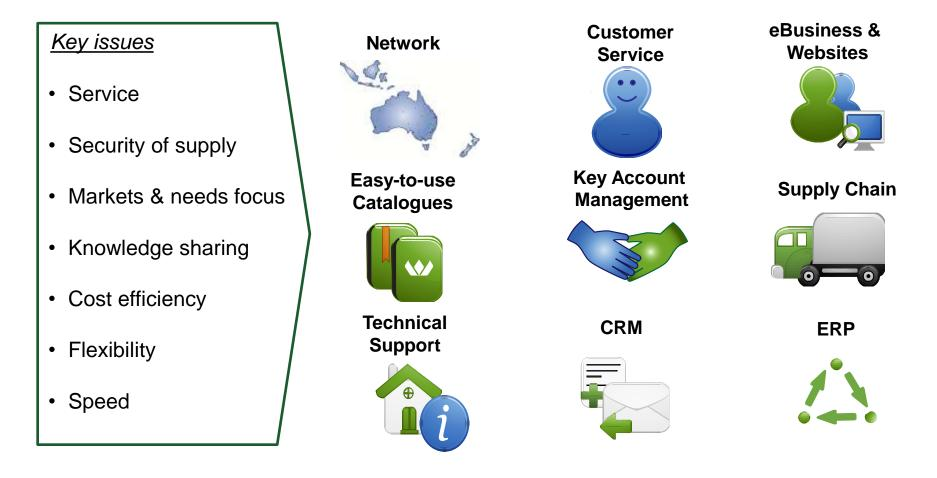




Industrial & Safety / 202

3 Customer-centric organisation

Closer to market needs, while lowering cost of doing business





Industrial & Safety

Industrial & Safety

204

Improving portfolio performance

Coregas

- Secured long term supply at Port Kembla
- Sales trends promising
 - Growth with distributors & key accounts
- Key focus areas
 - Grow cylinder business & expand range
 - Expand distribution network
 - Leverage synergies with WIS

New Zealand

Benefits of Blackwoods Protector merger

Branch networks

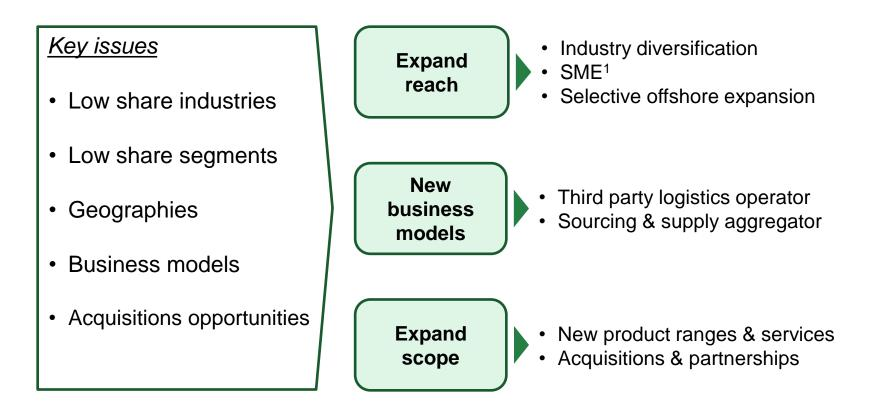
Ongoing performance improvement





5 Developing new platforms for growth

Future growth & diversification of sources of revenues



⁽¹⁾ Small & Medium Enterprises



y / 205

6 Diversifying industry exposure





Energy



Infrastructure



Government



Manufacturing











Transport





Industrial & Safety / 207

Strategic agenda: summary

Maximise share of customer spend

Meet talent & resourcing challenges

Focus on customer needs & value creation

- Range, services & footprint expansion
- Investment in people
- Talent pool diversity

Enable growth: Efficient & customer centric organisation

• Market focus

• Supply chain excellence & technology

Improve portfolio performance

Develop new growth platforms

- Grow Coregas & NZ businesses
- Lift networks performance
- New industries, customer segments & geographies
- Business model evolution & acquisitions



Sustainability

Socially & environmentally responsible, economically viable

- People
 - Safety & workforce diversity focus
- Community
 - Aboriginal strategy & Fred Hollows Foundation partnership
 - Natural disasters support
- Supply Chain
 - Supplier audits
- Environment
 - Created internal 'carbon fund' to reduce greenhouse gas emissions
 - Energy efficiency, packaging & waste focus
- Customers
 - Sustainable product range solutions





- Industrial & Safety well placed to seize multiple opportunities
 - Customer centric focus for greater share of customers' spend
 - Major resources & infrastructure projects
 - Continued productivity & efficiency improvement
 - Further industry diversification
 - Development of new growth platforms & acquisition opportunities
- Outlook remains positive albeit uncertain
 - Well placed to leverage continuing opportunities in the resources sector
 - Global uncertainty remains, potential slow-down or deferral of major projects
 - Ongoing labour challenges & margin pressures



Questions







Insurance Rob Scott Managing Director







Wesfarmers Insurance



Wesfarmers Insurance

OUR MARKETS (GWP) **Personal Lines** SME/Rural Corporate A\$30b AUS NZ NZ\$4b Low Touch / Commoditised High Touch / Complex OAMPS **COIES** Insurance Wfi 🔍 Lumley 🌢 How we service OAMPS each market Wesfarmers Insurance ા Local & Foreign Insurers How we utilise London (Lloyds) our capital Wesfarmers Insurance Reinsurers versus other markets Lumley



Insurance / 213

- Rate increases in property & catastrophe affected classes
- Continued upward pressure on CAT reinsurance pricing
- Increased client focus on affordability
- Lower interest rates & increased volatility in investment markets
- Several Federal/State Government inquiries into insurance since 2011
- Proposed changes to APRA capital requirements from 1 January 2013
- Introduction of Prudential Supervision in New Zealand



Trading update

- Strong growth in broking revenue & earnings on prior year
- Expansion of distribution network through acquisition & recruitment
 - Acquisition of ACM Ahlers (NZ) effective 1 April 2012
- Premium rate increases across AUS & NZ
- Underwriting margins improving through
 - Positive premium rate increases (YTD 8.4% in AUS, 10.9% in NZ)
 - Reduction of exposures in high hazard areas
 - Claims costs improvements through alignment of AUS claims teams
- Strong growth in personal lines in AUS
- Lower interest rates impacting investment earnings & valuations



215

Insurance



Christchurch earthquake



⁽¹⁾ GNS Science, is NZ's leading provider of earth, geoscience & isotope research & consultancy services ⁽²⁾ Earthquake Commission New Zealand



Insurance / 216

Christchurch earthquake

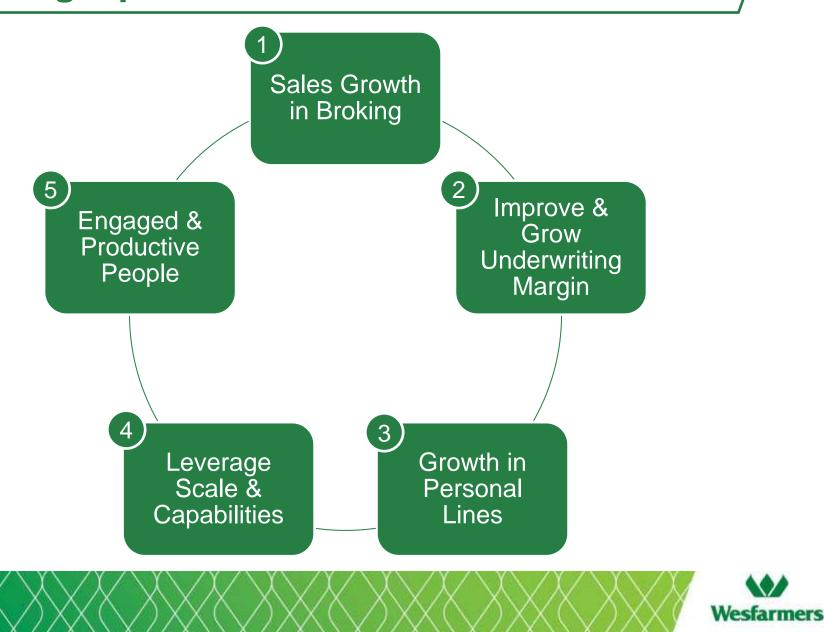
- Numerous issues impacting accurate assessment of ultimate claims cost
 - Apportionment of damage between events
 - Land zonings (TC1; TC2; TC3) & consequent cost of foundation remediation
 - EQC¹ involvement & approach to land claims
 - Restricted access to properties in the Red Zone
- Proactive management of earthquake response & claims settlement
 - Project team of approximately 50 staff established
 - Strong focus on process, cost management & reporting
 - Completion of all domestic scopes of work by 31 May 2012 providing more robust estimate of ultimate claims cost

⁽¹⁾ Earthquake Commission New Zealand



Insurance

Strategic priorities

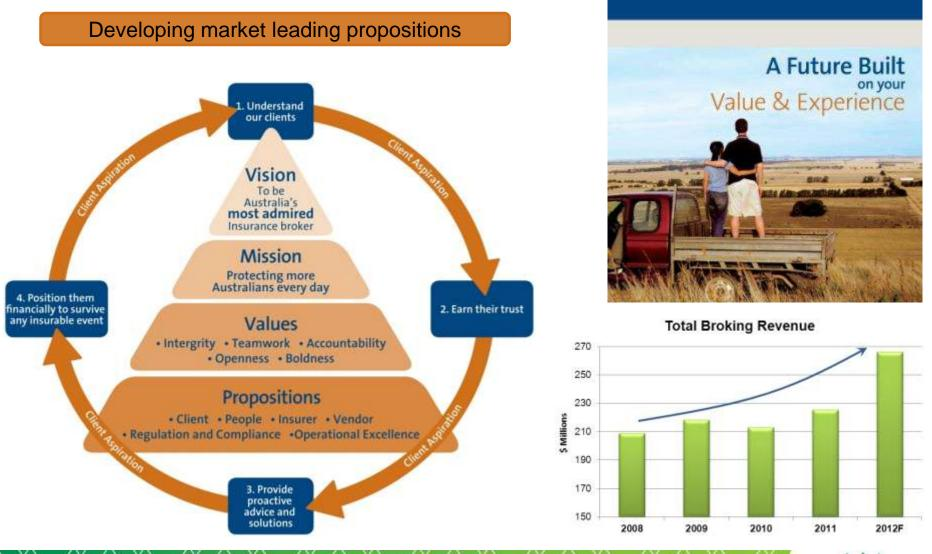


/ 218

Insurance

Insurance / 219

Sales growth in broking

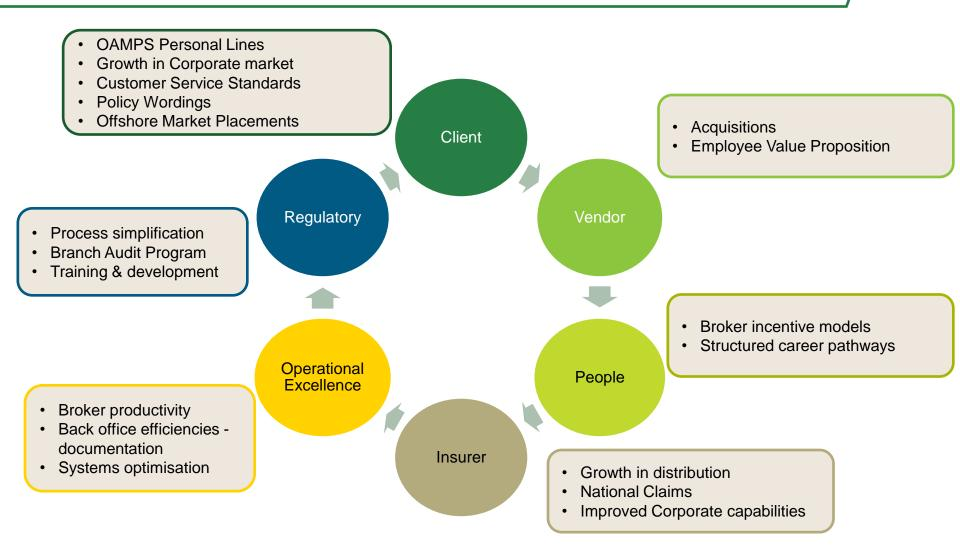




Insurance /

220

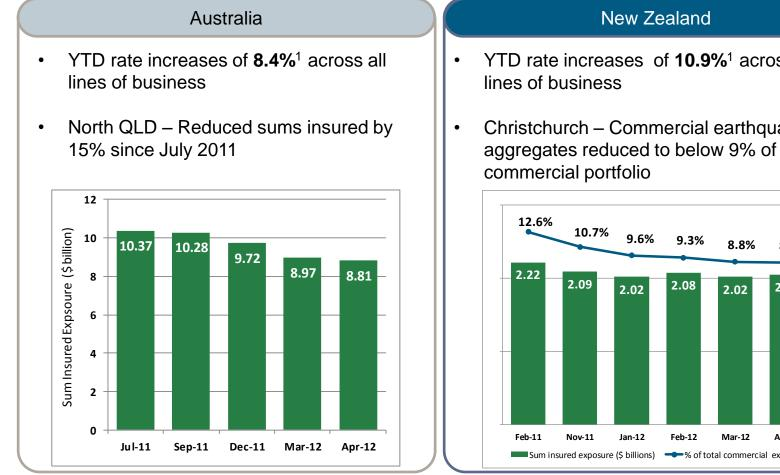
Broking propositions





Improving & growing underwriting margin

Strong progress in premium rate increases & exposure management •



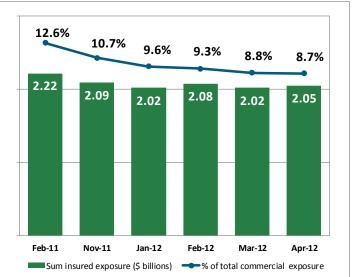
⁽¹⁾ Rate increases on renewal (per unit of exposure)

YTD rate increases of **10.9%**¹ across all

Insurance

221

Christchurch – Commercial earthquake aggregates reduced to below 9% of NZ





Growth in personal lines

A differentiated offer

- Building scale with strong brand awareness through a differentiated marketing strategy
- Challenger brand with 90 years insurance experience
- Strengthened value proposition leveraging flybuys program
- Strong risk selection & pricing capability targeting profitable segments

Building scaleable operations

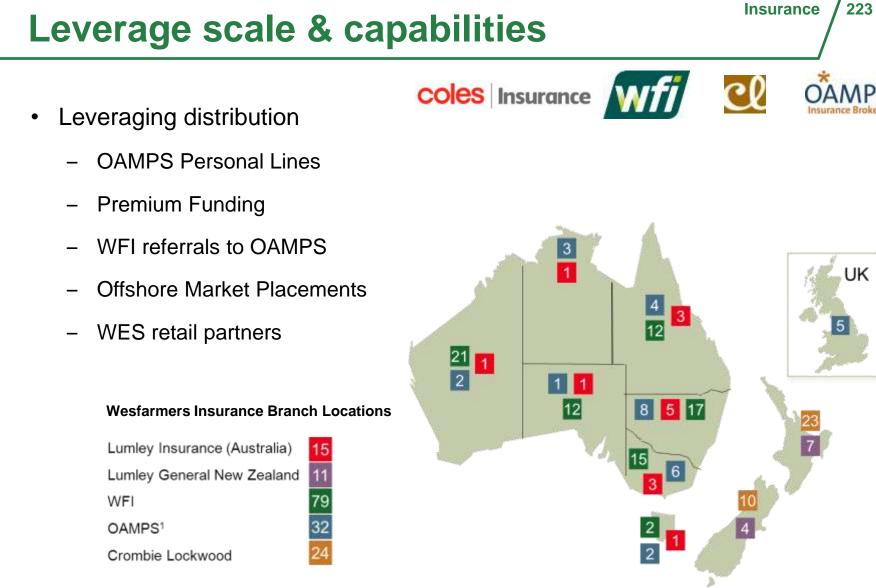
- 100,000+ policies YTD through retail, est. 1% market share
- Low cost of acquisition, 50%+ transacted online
- High performing personal lines culture
- Wesfarmers Insurance National Partnered Repairer Network

Growth through Affinity partners

- Personal lines solution through OAMPS
- Continued growth of affinity partners in Australia & New Zealand







1 OAMPS New Caledonia location not shown



Leverage scale & capabilities

- Australian claims optimisation aligned approach to motor/home claims
 - Approximately 3% market share¹ of Australian home & motor insurance market
 - One team across all brands (WFI, Lumley, Coles Insurance, OAMPS)
 - FTEs reduced by 70, annualised benefits of \$10 million \$15 million p.a.
 - Centralised motor lodgements & recoveries
 - Common approach to assessing
 - Partnered Repair Network (PRN):
 - Implemented in NSW, Vic &
 WA with other states to follow in coming months
 - Approach endorsed by Motor Traders' Association

"Wesfarmers have demonstrated an eagerness to work closely with their repairers to achieve mutually beneficial outcomes."

Quotes from major repairers:

"We welcome Wesfarmers Insurance professional approach to our industry and look forward to them influencing a higher quality product and service to our customers."

⁽¹⁾ Based on Australian home, contents & private motor insurance market of \$12.5 billion



Engaged & productive people

- Progress in embedding WI Charter & Culture
 - Common values, performance & leadership framework in place
 - Leadership Curriculum delivered across all geographies
- Strategic capability assessment embedded into divisional talent management processes
- Broker Incentive structures for high performers
 - Alternative incentive structure to high performing brokers
- Career Mapping & Frameworks in place
 - LGNZ Develop to Deliver (D2D) Program; OAMPS
 Career Pathways; WFI Sales Career Path











Wesfarmers Insurance

OUR CHARTER

We say Westgement Instantion, the instantion drings of the Wardsmark Group. Our Oracle represents to parapose, suportany, violate and have we execute our success. It is the decoded we set the anomalive and it is the attendend from our suprement and showholders can expect of us.

CAUR PURPOSE

One paramet is to prace targetere value for concerns, analogous and distributions. We also to go further to become the result admined company in the insurance endors

TO ACHIEVE OUR PURPOSE WE MUST

Provide agentic service, deliver value and engender that Recognite that our customers have choices, form their husi by delivering

a positive reperience and considerally delivering on us promoted.

Build and watching a Kugh-performance culture for anylogous, because our employees are accurately for their search and revealed taxed an event Contemby improve, improve and reduce not costs to we can offer compatible prices.

Adhene startly to the regulation in our industry and gravest and pressure our reputation

WHAT WE WALLIE

long the right King. Activation and considerers is asserted for building suscessful long terror relationings.

Ov stephysic della or annes. Na petion bet when we work together to active contenue gook.

Openness per ecriting selationaries, clean construction ord respect for each after contribute to squeeter lockness seculit.

Accountability No accept that with employmental recommendative to dedive it.

Bubbins Concept and determination to prove our gradit, challenge the status (up and deliver perificial damps) in the face of advertig dam yield to exacting our long term basisma teacers

WE CREATE WAILIE WHEN

Our automore had particle place the relies on philose. Our anglesses had bet they coverbulies is valued.

The solution and community requiring and orders not effortunity.

We are generaling a saturbatory return for not characterized

All not individualities recognize as he can acquiring deterministics and incontinue.

Outlook

- Year-on-year revenue & earnings growth expected in Broking
- Momentum with premium rate increases
- Further expansion of personal lines offer
- Continued focus on underwriting pricing & exposure management
- Above allowance catastrophe events in 1H12 (\$28m) offset by lower incidence of natural catastrophes in 2H12, to date
- FY12 earnings affected by further increases in Feb 2011 NZ EQ reserves
- Lower interest rates affecting investment returns & valuations
- Further increases in CAT reinsurance costs expected from 1 July 2012
- Focus on integrating broking acquisitions
- Continue to assess & pursue bolt-on broking acquisitions



Questions





Terry Bowen Finance Director, Wesfarmers Limited

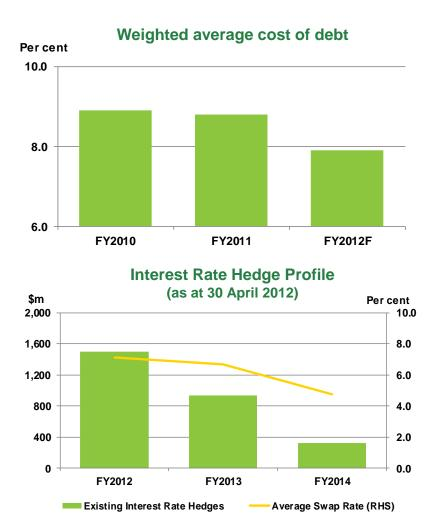


Well established Corporate support



Proactive debt management

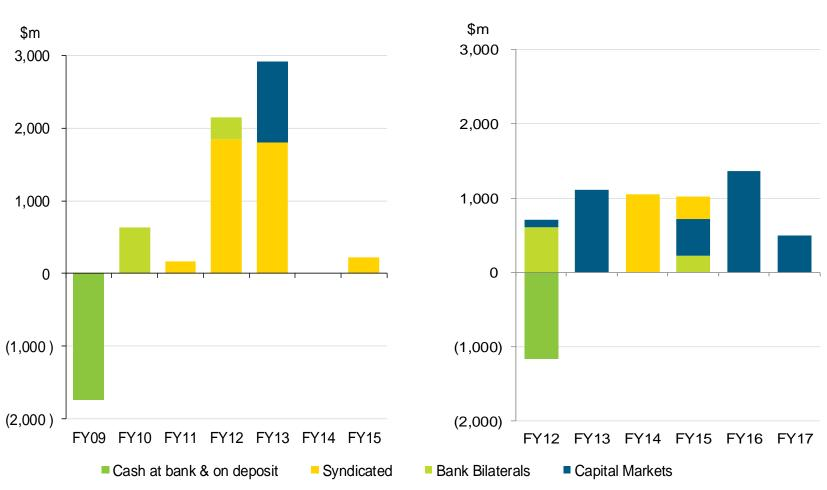
- Extending debt maturity profile & maintaining funding diversification
 - November 2011 issued \$500 million five-year domestic bonds
 - March 2012 issued \$500 million seven-year domestic bonds
- Forecast weighted average cost of borrowings for FY12 c. 7.9%
 - Pre-GFC hedges fully expire by FY14
- Maintaining strong credit ratings
 - S&P long term A- (stable outlook)
 - Moody's Baa1 (positive outlook)





Improving debt maturity profile

As at 30 June 2009

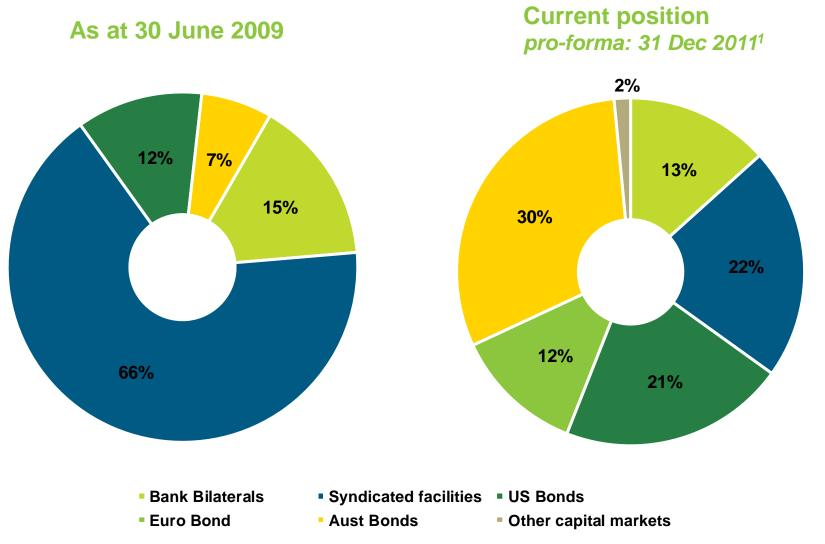


As at 31 December 2011

Debt maturity profile shows debt drawn



Diversification of funding sources



⁽¹⁾ 31 December 2011 position adjusted for 7-year bond issued March 2012



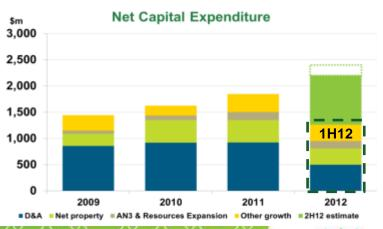
Investment expenditure

- Maintain strong return on capital focus
- Majority of capital expenditure related to Coles, Bunnings & Resources
 - Strong incremental returns on capital expenditure in Coles & HIOS
 - Resources & AN3 expansion projects to provide future long term returns
- Key retail growth capital expenditure projects:
 - Network expansions (Coles & HIOS)
 - Network refurbishments (Coles)
 - Store improvements (e.g., self-checkout, energy efficiencies)
- FY12 net capital expenditure estimate \$2.2 billion to \$2.4 billion
 - \$165 million proceeds from PP&E disposals in 1H12
 - Dependent upon freehold property activity

	Total
\$m	FY09 - 1H12
Total net capex.	6,177
Maint. capex. = D&A	(3,192)
Net capex. less D&A	2,985
Major capital expenditure	
Net property ¹	1,410
Coal expansions ² & AN3	428
	1,838
Other growth	1,147

⁽¹⁾ Property acquisitions less PP&E disposals

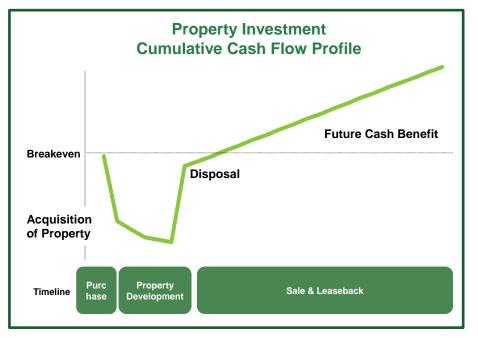
⁽²⁾ Includes Curragh mine expansion to 8.0 to 8.5mtpa metallurgical coal export, Blackwater creek diversion project & Bengalla expansion to 9.3mtpa ROM





Active management of property portfolio

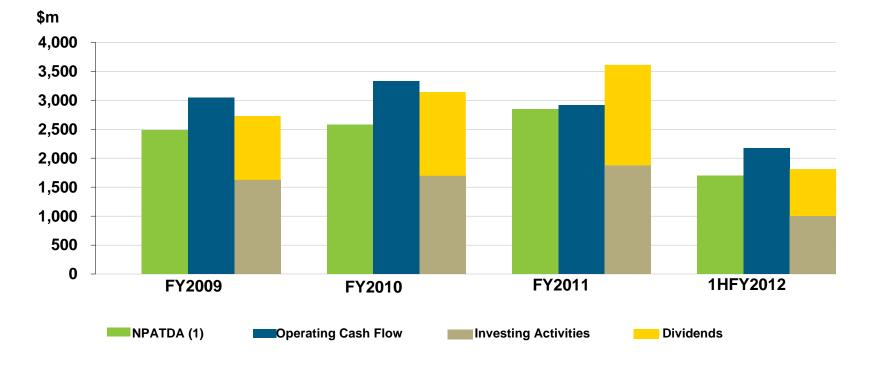
- Benefits of property development
 - Access to quality sites otherwise not available
 - Development control
 - Better control over lease terms
- Established property management strategy
 - Conservative business cases underpin investment decisions
 - History of active portfolio management to achieve acceptable returns





Dividends

- Stable & growing dividends funded by through the cycle cash flows
- Supported by portfolio of strong cash generating assets



⁽¹⁾ FY09 – FY10 adjusted for significant non-cash, non-trading items





Richard Goyder Managing Director, Wesfarmers Limited

Terry Bowen Finance Director, Wesfarmers Limited

